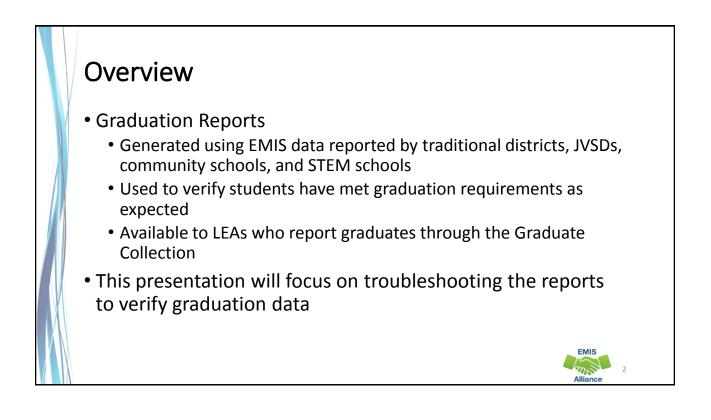
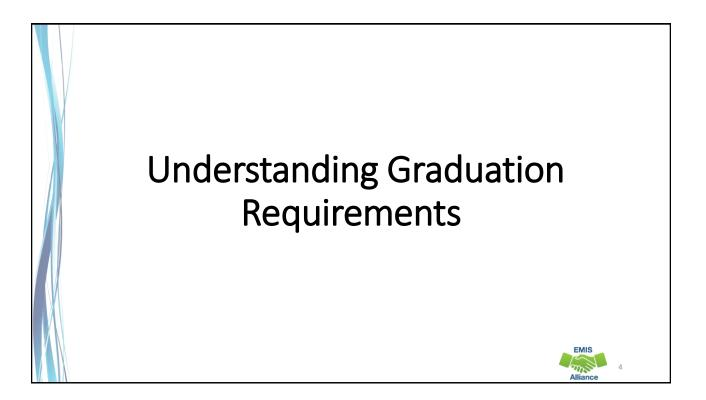
Troubleshooting Graduation Reports



Outline

- Understanding Graduation Requirements
- Accessing and Preparing Graduation Pathway Reports
- Troubleshooting Graduation Pathway Reports
- Troubleshooting the Graduation Rate Report
- ODDEX Graduation Data



<section-header><section-header><section-header><section-header><list-item><list-item><list-item><list-item><list-item><list-item><list-item>

Complete Courses

Students must meet state minimum requirement of 20 credits*

• Districts may require more credits to graduate

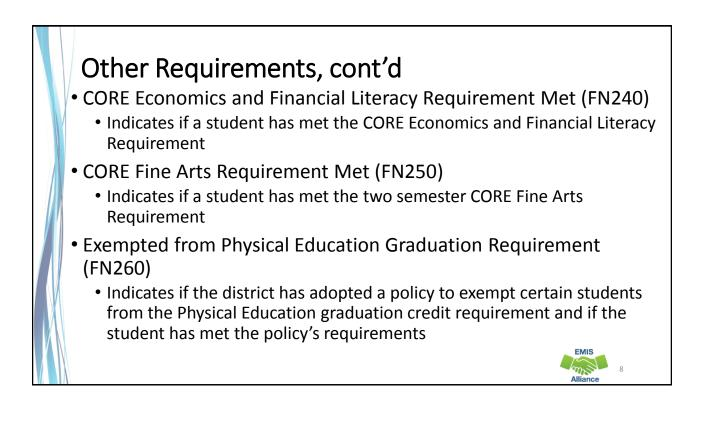
Courses	Credits
English Language Arts	4
Health	1/2
Mathematics	4
Physical Education	1/2
Science	3
Social Studies	3
Electives	5

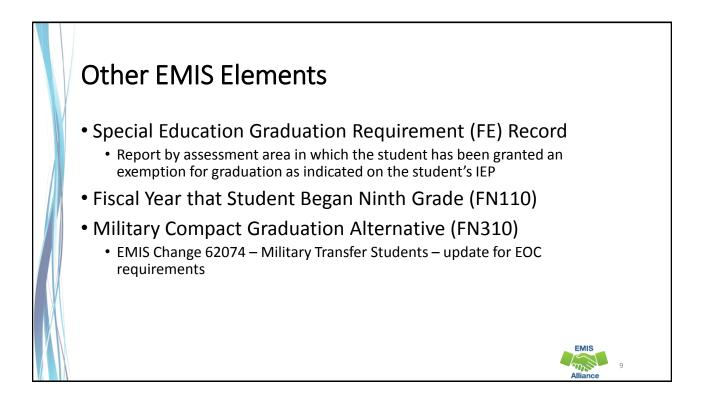
*This is not a complete list of course/credit options. LEAs should consult the ODE website for additional information

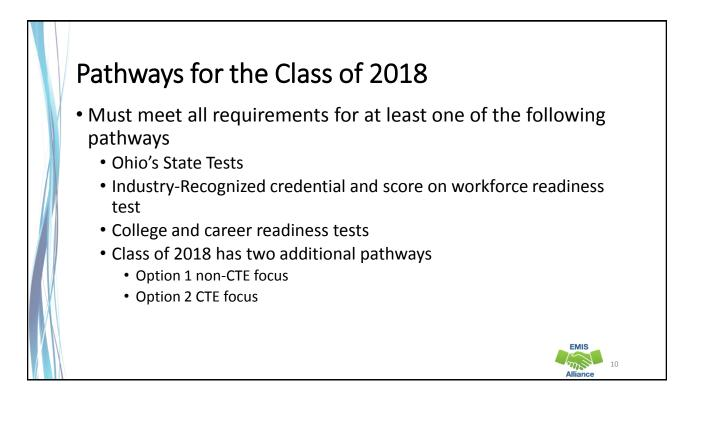
EMIS

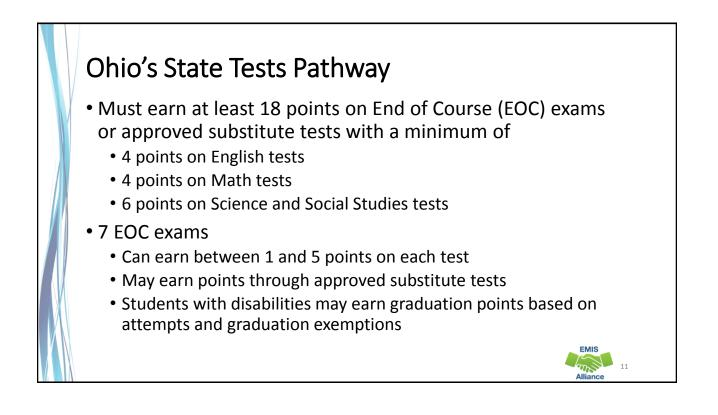
Other Requirements

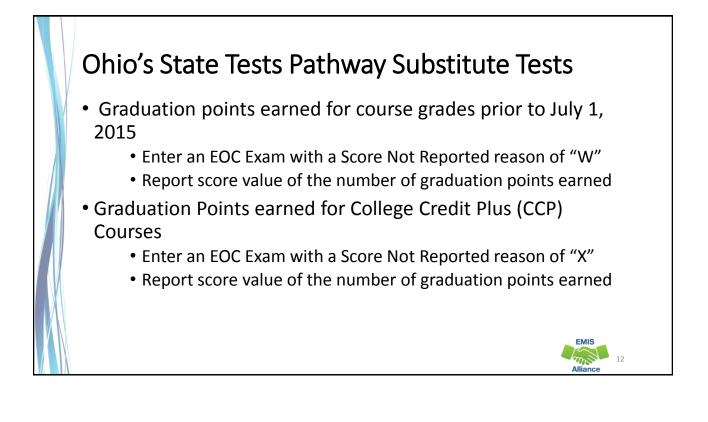
- Student Attribute No Date Record (FN)
 - CORE Economics and Financial Literacy Requirement Met (FN240)
 - CORE Fine Arts Requirement Met (FN250)
 - Exempted from Physical Education Graduation Requirement (FN260)
- Report as Yes or No
- Experiences completed by a student to meet these requirements may or may not be for graduation credit and may or may not be reported via the Student Graduation – Core Summary Record (GC)

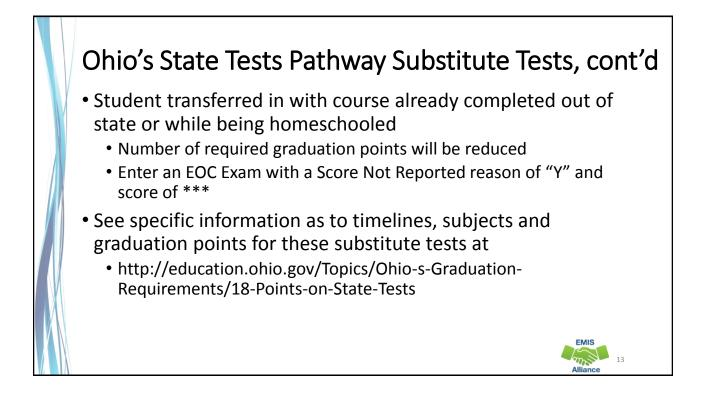








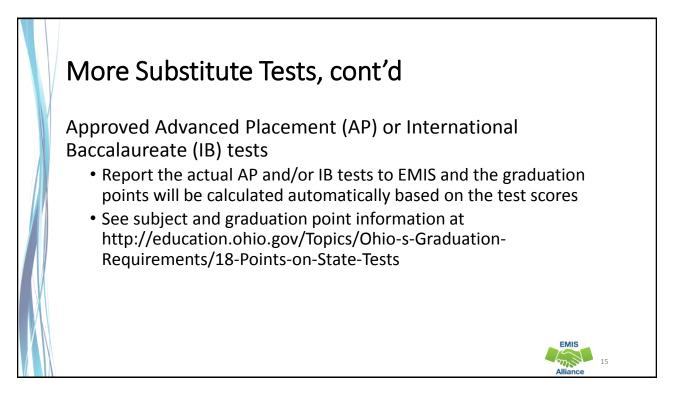


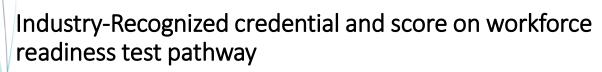




- Student received graduation credit for alternative Non-Public school EOC assessment prior to public district enrollment
 - Enter an EOC Exam with a Score Not Reported reason of "2"
 - Report score value of the number of graduation points earned
 - See specific information and graduation points for these substitute tests at http://education.ohio.gov/getattachment/Topics/Quality-School-Choice/Private-Schools/Chartered-Nonpublic-School-Information/noncharter_nonpublic_pls.pdf.aspx



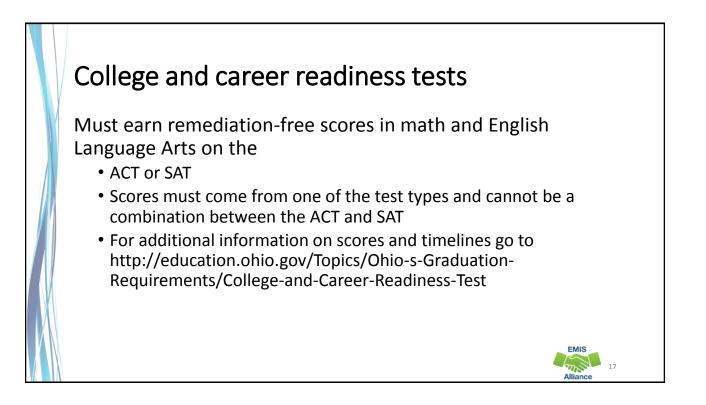




Must earn

- Industry Credential or a group of credentials totaling 12 points
 - One or more credentials within the same pathway
- AND earn a WorkKeys score of 13
- For more information on this graduation pathway go to http://education.ohio.gov/Topics/Ohio-s-Graduation-Requirements/Industry-Recognized-Credentials-and-WorkKeys
- For more information on CTE pathways https://education.ohio.gov/Topics/Ohio-s-Graduation-Requirements/Industry-Recognized-Credentials-and-WorkKeys/Industry-Recognized-Credentials







- Report Program code 520001 Student expected to graduate in the Class of 2018 has completed additional graduation option 1
 - Meet credit requirements
 - Take all seven EOC exams and retakes as required
 - · Meet two of nine additional options
 - For a full description of the additional options refer to http://education.ohio.gov/Topics/Ohio-s-Graduation-Requirements/News/Two-additional-graduation-options-available-forth
- Student Program Records (GQ) can now be reported in the Graduate collection

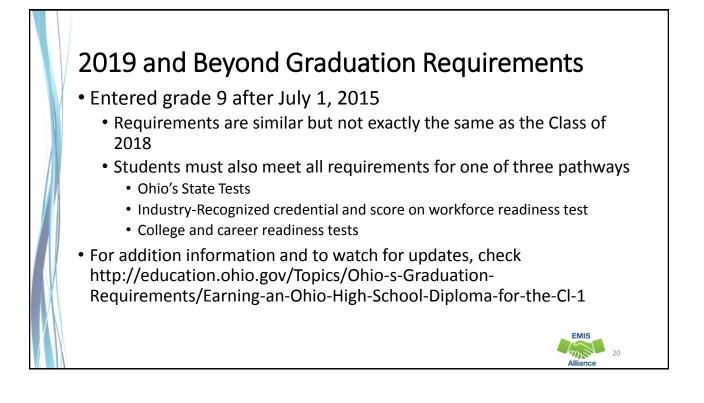
18

Option 2 – CTE Focus

Report Program code 520002 – Student expected to graduate in the Class of 2018 has completed additional graduation option 2

- Meet course and credit requirements
- Take all seven EOC exams
- Finish a CTE program that includes four courses in a single pathway
- Complete one
 - Earn a total score of proficient or better based on all CTE exams or test modules
 - Earn and Industry Credential (s) that equal 12 points
 - Complete a workplace experience totaling 250 hours with evidence of positive evaluations
- For a full description of this pathway, refer to http://education.ohio.gov/Topics/Ohios-Graduation-Requirements/News/Two-additional-graduation-options-available-forth



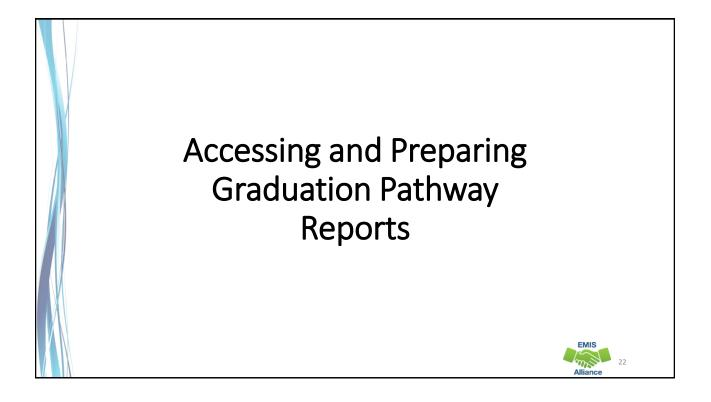


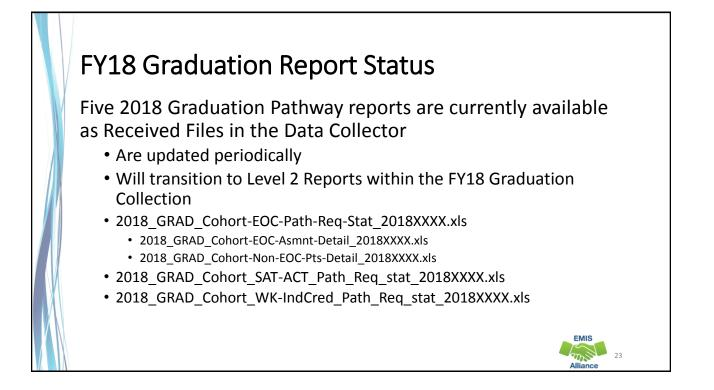
Quick Check

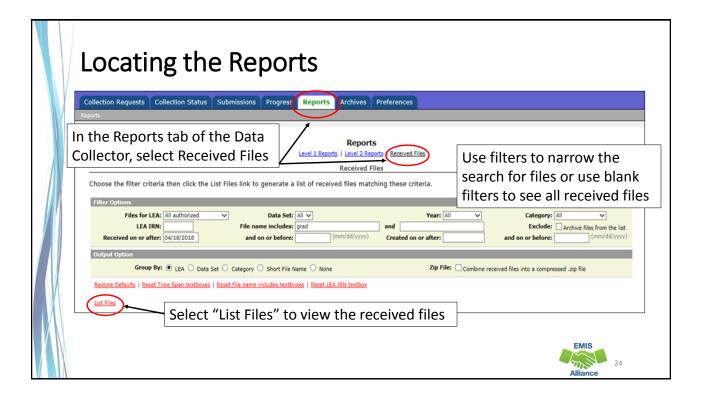
The Class of 2018 have multiple ways to meet graduation requirements. EMIS data will be used to determine which pathway(s) the student meets. The graduation reports will aid in determining if EMIS data has been reported correctly.

- What are your district's graduation requirements?
- Who is monitoring students' pathway progress?
- Who in your district do you work with to validate this data?





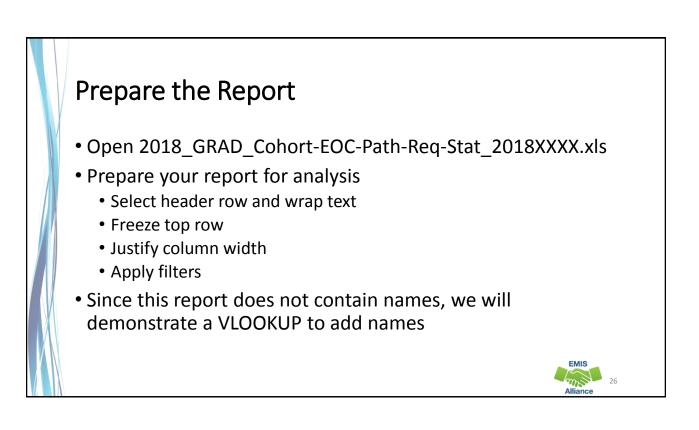


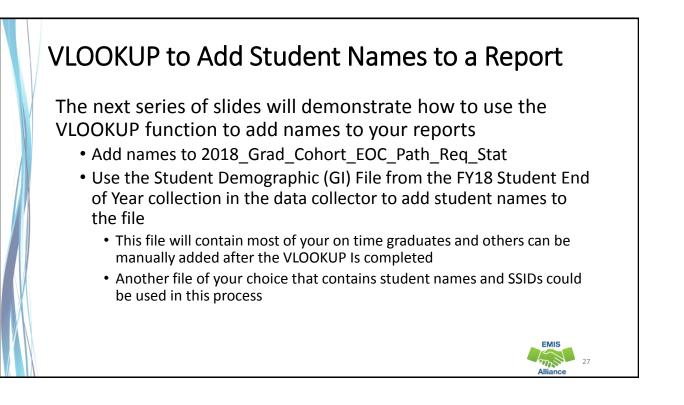


Opening the Reports

Five Graduation Pathway files are available for the 2018 Graduation Cohort and for the 2019 Graduation Cohort Select an individual report to open

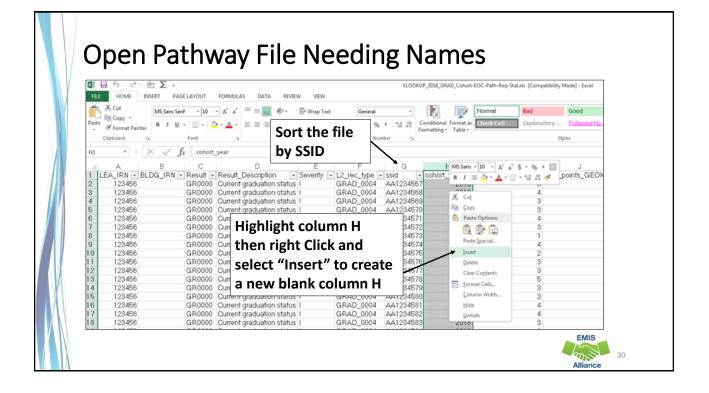
LEA / File	Data Se	t Category	Short Name	File Size V	ersion	Timestamp	
▼							(Count:
2018 GRAD Cohort-EOC-Asmnt-Detail 20180418.xls	NONE	N/A	Cohort-EOC-Asmnt-Detail	97280	1	04/24/2018 11:54:47 A	м
2018 GRAD Cohort-EOC-Path-Reg-Stat 20180418.xls	NONE	N/A	Cohort-EOC-Path-Req-Stat	40960	1	04/24/2018 12:42:23 PI	м
2018 GRAD Cohort-Non-EOC-Pts-Detail 20180418.xls	NONE	N/A	Cohort-Non-EOC-Pts-Detail	48128	1	04/24/2018 01:23:50 PI	м
2018 GRAD Cohort SAT-ACT Path Reg stat 20180418	3.xls NONE	N/A	Cohort_SAT- ACT_Path_Req_stat	73216	1	04/24/2018 01:49:24 Pl	м
2018 GRAD Cohort WK-IndCred Path Reg stat 20180	418.xls NONE	N/A	Cohort_WK- IndCred_Path_Req_stat	33792	1	04/24/2018 02:34:47 PI	м
2019 GRAD Cohort-EOC-Asmnt-Detail 20180418.xls	NONE	N/A	Cohort-EOC-Asmnt-Detail	89088	1	04/24/2018 03:02:55 PI	м
2019 GRAD Cohort-EOC-Path-Reg-Stat 20180418.xls	NONE	N/A	Cohort-EOC-Path-Req-Stat	41472	1	04/25/2018 10:29:39 A	м
2019 GRAD Cohort-Non-EOC-Pts-Detail 20180418.xls	NONE	N/A	Cohort-Non-EOC-Pts-Detail	44032	1	04/25/2018 09:16:18 A	м
2019 GRAD Cohort SAT-ACT Path Reg stat 20180418	3.xls NONE	N/A	Cohort_SAT- ACT_Path_Req_stat	36352	1	04/24/2018 03:31:21 P	м
2019 GRAD Cohort WK-IndCred Path Reg stat 20180	418.xls NONE	N/A	Cohort_WK- IndCred_Path_Req_stat	56320	1	04/24/2018 04:11:41 Pl	м





	FILE		INSERT	PAGE	- 11 -				∋ w	VIEW rap Tex	t		mov	ed to	n needs the left
t cells int					Font State Stu	ident ID		Alignm	Calib B	ri -	11 - A		%,国	5	
	A	Б	с	D	E	F	G	н		1	J	K	L	м	N
	Year	g Period		Number	Last Name			State Studen	16	Copy Paste (Options:	e	e	Hispanic /Latino	Record Is Valid
	2018 2018 2018	8 S 8 S	111111 111111 111111	12384 12388	Adams Allen Anderson	Jeffrey Joseph Sharon	: : :	AA1234 AA1234 AA1234		Paste <u>S</u> Insert Delete	pecial	ENG ENG ENG		N N N	Yes Yes Yes
þ Þ	2018 2018 2018	8 S	111111 111111 111111		Appleseed Bailey Bell	Ronald Ryan	:	AA1234 AA1234 AA1234	-		o <u>n</u> tents Cells	ENG ENG ENG		N N N	Yes Yes Yes
8	2018 2018 2018	8 S	111111 111111 111111		Coleman	Katherine Carol Johnny	:	AA1234 AA1234 AA1234		<u>H</u> ide	n Width	ENG ENG ENG		N N	Yes Yes Yes
3	2018 2018 2018	8 S	111111 111111 111111		Doe Down Dylan	Sally Robert Davis	•	AA1234 AA12345 AA12345	92 F		w	ENG ENG ENG	•••	N N	Yes Yes Yes

ove	SS	SID Co	זו וור	$\sim r$							
	_		ли	ш	n and	1 SC	ort.	b١	IS	SID	
				•••				~ ,			
5. 9.	έΣ				and the state of the state				VI	OOKUP_DEMO_stu	
HOME	INSERT	PAGE LAYOUT F	ORMULAS	DATA	REVIEW VIEW	V					
6 Cut	Calib	- 11 -	A* A* =	=	Ø∕- ₩rap	[ext	General		- 8		
Copy ·		* 11 J TT - 178	-				e		e) Cond	itional Format as	
🕈 Format Paint	er B	10.0.0	· A · =		t ≤ t ⊆ E Merge	& Center *	\$ * %	* 700 -	0.0		
alibri + 11	- ^ *	C.L.I	1		• . · . I. I	1.1	Num	ber	r5	and the second	
		Select	colur	nn /	4, right (
· · = <u>~</u>	-		Joct I	nco						V 2681 V \$	
R Cut	-		lect	nse			ĸ	L	M	N C	
		ENVIE	/			John		Chudent			
					1		Native				
	AIS:	ID		Middle	State	hnic			Hispanic	Record Is	
		Number Last Name	First Name	Name	Student ID Gen	der Group	e	e	/Latino	Valid	
Paste Specie	dan (💌		Jeffrey	•	AA1234606 M	11	11				
Insert Cut C	glis	the second se	Joseph	•		verity	/ tha	ττηθ	e rep	ort is so	orted by SSID
Delete						122					
Clear Conte	nts		and a second sec		and the second se					0.000	
Format Cell	s						7.0.0				
	th.										
		and the present of the second s	Carol	•	AA1234602 F	w	ENG		N	Yes	
-		12351 Doe	Johnny	•	AA1234570 M	w	ENG	•••	N	Yes	
Wunide		12389 Doe	Sally	•	AA1234571 F	w	ENG	•••	N	Yes	
8 5	111111	12386 Down	Robert	•	AA1234592 F	w	ENG	•••	N	Yes	
						w		***			
	HOME & Cut & Copy - * Format Painto alibri - 11 3 I = 2 R & Cut S Copy Paste Optic Paste Speci Inset Cut C Relete Clear Copte Clear Clear C	HOME INSERT 6 Cut Calib 6 Cut Calib 7 Format Painter 8 J I = 0 · A · B 8 J I = 0 · A · C 8 Cut Cut Calib 9 Aste Options: 9 Paste Options: 9 Paste Options: 9 Paste Special. • 1 Insert Cut Calib 9 Refete Clear Cogtents 9 Refete 1 Standard S	HOME INSERT PAGE LAVOUT S S Cut Calibri 11 - Calibri 11 - S Cut Calibri 11 - S Cut Calibri 11 - S I U - S Celect and se Cut Copy Paste Options: Data Adms Insert Cut Cells Clear Coptents: Clear Coptents: Clear Coptents: Column Width Last Name Paste Special Clear Coptents: Column Width Last Sec Clear Coptents: Column Width Last Sec Last Adms Last Sec Clear Coptents: Column Width Last Sec Last Se	HOME INSERT PAGE LAYOUT FORMULAS 6 Cut Calibri -11 A* A* = 6 Copy B I U - A* = 8 IF U - D - A* = alibri -11 A* A* S Select colur a If = Q* + A + H - D D D Copy EMIS Student D D Paste Options: D Numbre Last Name First Name Poste Special 12384 Allen Joseph 12384 Allen Joseph Belete 12366 Appleseed Johnny 12370 Elark Katherine Column Width 12370 Clark Katherine Hide 12385 Doe Johnny Hide 12385 Doe Johnny 12385 Doe Johnny 12385 Doe Johnny <td>HOME DISERT PAGE LAYOUT FORMULAS DATA 6 Cut Calibri 11 A* A* = <</td> <td>HOME INSERT PAGE LAVOUT FORMULAS DATA REVIEW VIEW 6 Cut Calibri + 11 A* A* = = > + Wrap 6 Cut Calibri + 11 A* A* = = > + > <td< td=""><td>HOME INSERT PAGE LAVOUT FORMULAS DATA REVIEW VEW 6 Cut Calibri • 11 • A* A* = = = ● • ● Wrap Text 6 Cut Calibri • 11 • A* A* = = ● • ● Wrap Text 6 Cut Calibri • 11 • A* A* = = ● • ● Wrap Text 8 I U • ① • • • • • • • • • = = = ● • ● Wrap Text 8 I U • ① • • • • • • • • • = = = ● • ● Wrap Text 9 I I = • • • • • • • • • • • • • = = = ● • ● Wrap Text 1 = • • • • • • • • • • • • • • • • • • • • ● = = = = ● • ● Wrap Text 2 Copy EMIS Select column A, right click and select Insert Cut Cells •</td><td>HOME INSERT PAGE LAVOUT FORMULAS DATA REVIEW VEW 6 Cut Calibri • 11 • A' A' = = = ● · ● Wrap Text General 6 Cut Calibri • 11 • A' A' = = ● · ● Wrap Text General 8 Copy · ■ I U - • △ · △ = = = ● · ● Wrap Text Sender Center - Num alibri • 11 • A' A' • = = ● · ● Wrap Text Sender Center - Num 8 I U - • △ · △ · = = ● · ● Wrap Text Sender Center - Num 8 I I - • △ · △ · • △ · △ · = = ● · ● Wrap Text Sender Center - Num 3 I = ○ · △ · → · • ○ ● · Alizates Num 3 I = ○ · △ · → · • ○ ● · Alizates Num 4 Cut Extreme Extreme Name First Name Name Student ID Gender Group e Paste Options: <</td><td>HOME INSERT PAGE LAYOUT FORMULAS DATA REVIEW VIEW 6 Cut Catibri -11 -A A = = = Image: A Image: A General 6 Cut Catibri -11 -A A = = = Image: A Image: A General 8 I Image: A -A = = = Image: A Image: A Second Number albbi +11 -A -A = = = Image: A Imag</td><td>HOME USSER PAGE LAVOUT FORMULAS DATA REVIEW VIEW 6 Cut Catibri 11 A A = = Image: A Image: A</td><td>HOME DASERT PAGE LAVOUT FORMULAS DATA REVIEW VEW 6 Cut Catibri 11 A* A* = = *** Wrap Toot General *** Conditional Format as Formating* Table* 6 Cut Catibri 11 A* A* = = *** Email General *** Conditional Format as Formating* Table* 8 I U *** A* A* = = *** Email General *** Conditional Format as Formating* Table* alibin *11 A* A* * E = = *** Marge & Center - Number Conditional Format as Formating* Table* alibin *11 A* A* * D Select column A, right click and select linsert Cut Cells K M N Conditional Format as Formating* Table* * D Student Middle State Middle State Native Home hnic Native Home hnic Native Home hnic Native Home hnic e ////////////////////////////////////</td></td<></td>	HOME DISERT PAGE LAYOUT FORMULAS DATA 6 Cut Calibri 11 A* A* = <	HOME INSERT PAGE LAVOUT FORMULAS DATA REVIEW VIEW 6 Cut Calibri + 11 A* A* = = > + Wrap 6 Cut Calibri + 11 A* A* = = > + > <td< td=""><td>HOME INSERT PAGE LAVOUT FORMULAS DATA REVIEW VEW 6 Cut Calibri • 11 • A* A* = = = ● • ● Wrap Text 6 Cut Calibri • 11 • A* A* = = ● • ● Wrap Text 6 Cut Calibri • 11 • A* A* = = ● • ● Wrap Text 8 I U • ① • • • • • • • • • = = = ● • ● Wrap Text 8 I U • ① • • • • • • • • • = = = ● • ● Wrap Text 9 I I = • • • • • • • • • • • • • = = = ● • ● Wrap Text 1 = • • • • • • • • • • • • • • • • • • • • ● = = = = ● • ● Wrap Text 2 Copy EMIS Select column A, right click and select Insert Cut Cells •</td><td>HOME INSERT PAGE LAVOUT FORMULAS DATA REVIEW VEW 6 Cut Calibri • 11 • A' A' = = = ● · ● Wrap Text General 6 Cut Calibri • 11 • A' A' = = ● · ● Wrap Text General 8 Copy · ■ I U - • △ · △ = = = ● · ● Wrap Text Sender Center - Num alibri • 11 • A' A' • = = ● · ● Wrap Text Sender Center - Num 8 I U - • △ · △ · = = ● · ● Wrap Text Sender Center - Num 8 I I - • △ · △ · • △ · △ · = = ● · ● Wrap Text Sender Center - Num 3 I = ○ · △ · → · • ○ ● · Alizates Num 3 I = ○ · △ · → · • ○ ● · Alizates Num 4 Cut Extreme Extreme Name First Name Name Student ID Gender Group e Paste Options: <</td><td>HOME INSERT PAGE LAYOUT FORMULAS DATA REVIEW VIEW 6 Cut Catibri -11 -A A = = = Image: A Image: A General 6 Cut Catibri -11 -A A = = = Image: A Image: A General 8 I Image: A -A = = = Image: A Image: A Second Number albbi +11 -A -A = = = Image: A Imag</td><td>HOME USSER PAGE LAVOUT FORMULAS DATA REVIEW VIEW 6 Cut Catibri 11 A A = = Image: A Image: A</td><td>HOME DASERT PAGE LAVOUT FORMULAS DATA REVIEW VEW 6 Cut Catibri 11 A* A* = = *** Wrap Toot General *** Conditional Format as Formating* Table* 6 Cut Catibri 11 A* A* = = *** Email General *** Conditional Format as Formating* Table* 8 I U *** A* A* = = *** Email General *** Conditional Format as Formating* Table* alibin *11 A* A* * E = = *** Marge & Center - Number Conditional Format as Formating* Table* alibin *11 A* A* * D Select column A, right click and select linsert Cut Cells K M N Conditional Format as Formating* Table* * D Student Middle State Middle State Native Home hnic Native Home hnic Native Home hnic Native Home hnic e ////////////////////////////////////</td></td<>	HOME INSERT PAGE LAVOUT FORMULAS DATA REVIEW VEW 6 Cut Calibri • 11 • A* A* = = = ● • ● Wrap Text 6 Cut Calibri • 11 • A* A* = = ● • ● Wrap Text 6 Cut Calibri • 11 • A* A* = = ● • ● Wrap Text 8 I U • ① • • • • • • • • • = = = ● • ● Wrap Text 8 I U • ① • • • • • • • • • = = = ● • ● Wrap Text 9 I I = • • • • • • • • • • • • • = = = ● • ● Wrap Text 1 = • • • • • • • • • • • • • • • • • • • • ● = = = = ● • ● Wrap Text 2 Copy EMIS Select column A, right click and select Insert Cut Cells •	HOME INSERT PAGE LAVOUT FORMULAS DATA REVIEW VEW 6 Cut Calibri • 11 • A' A' = = = ● · ● Wrap Text General 6 Cut Calibri • 11 • A' A' = = ● · ● Wrap Text General 8 Copy · ■ I U - • △ · △ = = = ● · ● Wrap Text Sender Center - Num alibri • 11 • A' A' • = = ● · ● Wrap Text Sender Center - Num 8 I U - • △ · △ · = = ● · ● Wrap Text Sender Center - Num 8 I I - • △ · △ · • △ · △ · = = ● · ● Wrap Text Sender Center - Num 3 I = ○ · △ · → · • ○ ● · Alizates Num 3 I = ○ · △ · → · • ○ ● · Alizates Num 4 Cut Extreme Extreme Name First Name Name Student ID Gender Group e Paste Options: <	HOME INSERT PAGE LAYOUT FORMULAS DATA REVIEW VIEW 6 Cut Catibri -11 -A A = = = Image: A Image: A General 6 Cut Catibri -11 -A A = = = Image: A Image: A General 8 I Image: A -A = = = Image: A Image: A Second Number albbi +11 -A -A = = = Image: A Imag	HOME USSER PAGE LAVOUT FORMULAS DATA REVIEW VIEW 6 Cut Catibri 11 A A = = Image: A Image: A	HOME DASERT PAGE LAVOUT FORMULAS DATA REVIEW VEW 6 Cut Catibri 11 A* A* = = *** Wrap Toot General *** Conditional Format as Formating* Table* 6 Cut Catibri 11 A* A* = = *** Email General *** Conditional Format as Formating* Table* 8 I U *** A* A* = = *** Email General *** Conditional Format as Formating* Table* alibin *11 A* A* * E = = *** Marge & Center - Number Conditional Format as Formating* Table* alibin *11 A* A* * D Select column A, right click and select linsert Cut Cells K M N Conditional Format as Formating* Table* * D Student Middle State Middle State Native Home hnic Native Home hnic Native Home hnic Native Home hnic e ////////////////////////////////////



31

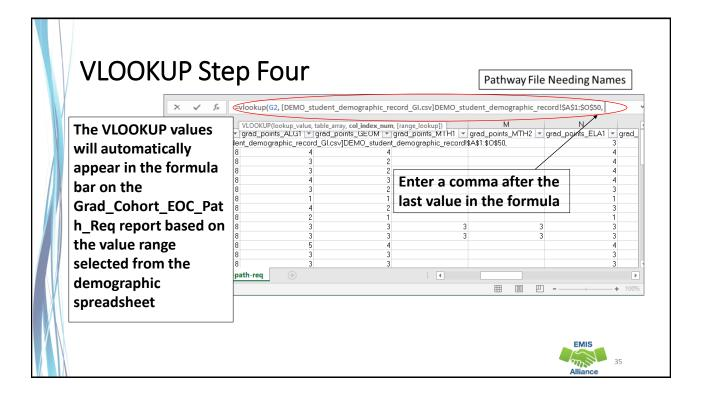
Building a VLOOKUP Function

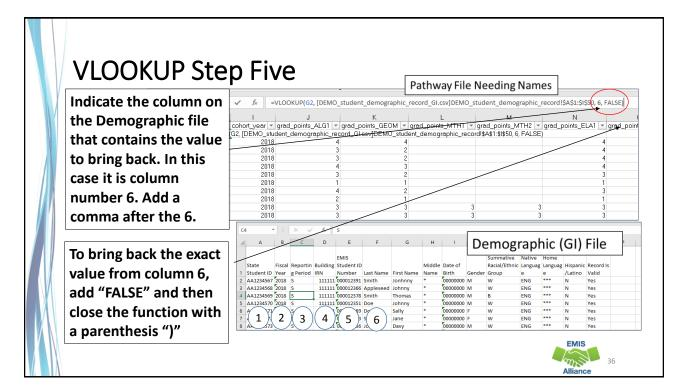
- To build the VLOOKUP Function, we need
 - The value to lookup (SSID from Grad_Cohort_EOC_Path_Req)
 - The range of cells on the Demographic (GI) file to find the values
 - The column number within the selected range that contains the value to return (from the Demographic (GI) file)
 - Exact Match (FALSE)
- The next series of slides will demonstrate the VLOOKUP function step by step and then will demonstrate the VLOOKUP Wizard

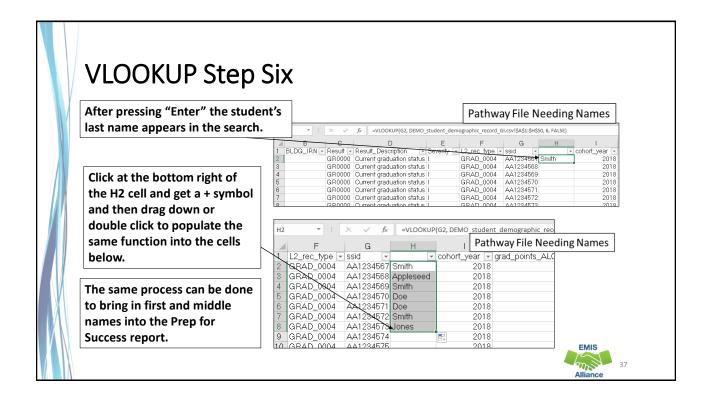
					Pathw	vay File Ne	eding Names
✓ f _x	=vlookup(
Salact Call	H2 on the	E	F	G	Н	I	J
	· · · ·	Severity 💌			*	cohort_year 💌	
pathway r	eport and type 🛽 🖻	1	GRAD_0004	AA1234567	=vlookup(2018	
	• • s	I	GRAD_9984	AA1234568	VLOOKUP(le_array, col_index_nun
=VLOOKU	•		GRAD_0004	AA1234569		2018	
GROOOD	2		GRAD_0004	AA1234570		2018	
GR0000 GR0000			GRAD_0004	AA1234571 AA1234572		2018 2018	
GR0000			GRAD_0004 GRAD_0004	AA1234572 AA1234573		2018	
GR0000			GRAD_0004	AA1234573 AA1234574		2018	
GR0000			GRAD 0004	AA1234575		2018	
GR0000			GRAD 0004	AA1234576		2018	
GR0000			GRAD 0004	AA1234577		2018	
GR0000	2		GRAD_0004	AA1234578		2018	
GR0000	Current graduation status	1	GRAD_0004	AA1234579		2018	
GR0000	Current graduation status	1	GRAD 0004	AA1234580		2018	

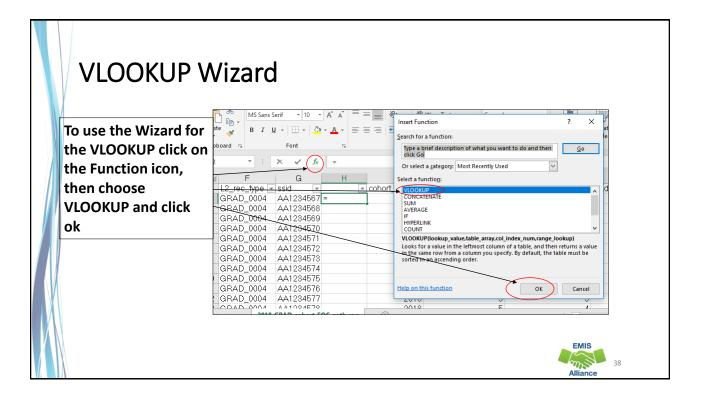
VLOOKU	r Step			Pathway File Need	ding Name
	VLOOKUP -	: ×	✓ f _x =vlookup	o(G2,	
	G	Н	I VLOOK	UP(lookup_value, table_array	y , col_index_nur
1	ssid 🔽 AA1234567	=vlookup(Gi		ooints_ALG1 💌 grad_poii 3	nts_GEOM 💌 2
	AA1234568 AA1234569		2018	4	4
In this step we wa		no Stato	2018	3	2
Student ID, Cell G			2018 2018	4	3
demographic file.		-	2010	1	1
Comma after the			2018	4	2
1	1 AA1234576		2018 2018	2	3
1	2 AA1234577		2018	3	3
1	3 AA1234578		2018	5	4

VLOOKU			, , , ,		•			Demo	ograp	hic (GI)	File	
VLOO	окир т	>	< 🗸	f _x =VL	ООКUP(G2, [DEMO_stude	ent_dem	ographic_r	ecord_GI	.csv]DEMO_st	udent_de	mograph
	А	В	с	D	E	F	G	н	I.	J	к	L
st	ate	Reportin	Building	EMIS Student ID			Middle	Date of		Summative Racial/Ethnic	Native Languag	Student Home Languag
		g Period	IRN		Last Name		Name	Birth	Gender		e	e
2 A/	A1234567			000012391		Jonhnny	*	00000000		W	ENG	***
Place your curso	r	S S		000012366	Appleseed	Johnny Thomas	*	00000000		W B	ENG ENG	***
-		S		000012378		Johnny	*	00000000		W	ENG	***
in cell A2 and dr	- U I	S		000012331		Sally	*	00000000		W	ENG	***
over and down t		s		000012363		Jane	*	00000000		w	ENG	***
	12	S	111111	000012356	Jones	Davy	*	00000000		w	ENG	***
select all values	on 4	S	111111	000012367	Jones	Dale	*	00000000	м	В	ENG	***
the Demographi	s ا	S		000012390		Sally	*	00000000	F	W	ENG	***
• .	6	S		000012377		Sarah	*	00000000		W	ENG	***
file	7	S	111111	000012379	Troyer	Harry	*	00000000	М	w	ENG	***
4	•	DEMO_	student_d	- emographie	_record	(+)				4		
Point			-			0					Ħ	









VLOOKUP Wizard, cont'd

1. Lookup_value = G2 2. Table_array = Select from demographic file to populate (Key F4 after selecting the table array to make the range absolute) 3. Col_index_num = Which Column in source file? 6 4. Range_Lookup = False

<u>→</u> 10 <u>→</u> A [*] A [*]	≡ = ≫ - e ^b Wrap	Text General	▼	Ord Ord
- A - 🖄	Function Arguments			? ×
G.	VLOOKUP			
fx =VLO	Lookup_value	<u>+</u> =	any	
	Table_array	<u>+</u> =	number	
а <u>н</u>	Col_index_num	± =	number	
¥	Range_lookup	<u>+</u> =	logical	
34567 OOKUI		<u> </u>	io great	
34568		=		
34569		column of a table, and then returns an t be sorted in an ascending order.	value in the same row fi	om a column you
34570			elant and	
34571	LOOKUP	value is the value to be found in the value, a reference, or a text stri		e, and can be a
34572	1		-	
34573	1			
34574	Formula result =			
34575	Help on this function		ОК	Cancel
34576	2010	3		
	2018	3		
34577	2018	3	3	


VLOOKUP Wiz	ard cont'd
VLOOKUP Wizard will preview the value it will bring back	Image: State Student ID', "Fiscal Year", "Report State Student ID", "Fiscal Year",
If the preview doesn't brin back the correct value,	Looks for a value in the leftmost column of a table, and then returns a value in the same row from a column you specify. By default, the table must be sorted in an ascending order.
check your formula. If the formula is correct, then th student may not be in the demographic file.	At Help on this function OK Cancel
	Aliance 40

Quick Check

Graduation reports are currently available as Received Files and will be transitioned to Level 2 Reports during FY18 Graduate reporting. Since current reports do not contain names, it is important to be proficient in using the VLOOKUP function in Excel.

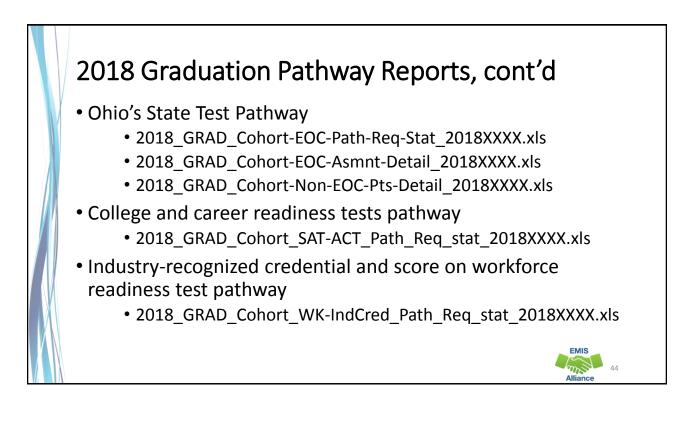
- Can you access graduate reports in the Data Collector?
- Are you able to prepare the reports for review?
- Can you add names to the report using VLOOKUP?



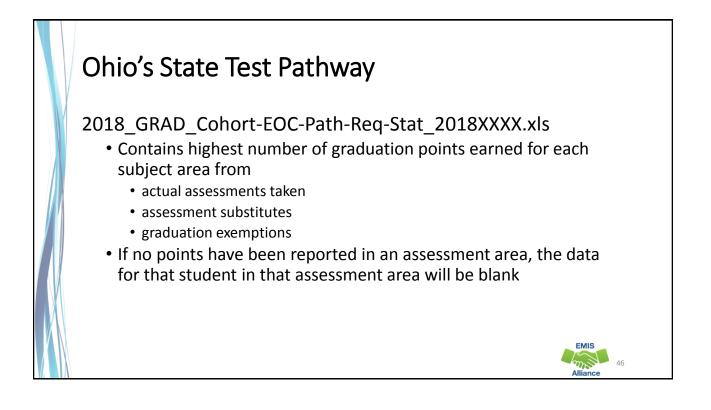


2018 Graduation Pathway Reports

- Three pathway reports and two assessment detail reports
 - All five reports contain the same students
 - Indicate met or not met for a specific pathway
 - Include all assessments reported by any LEA
 - Do not contain
 - Alternate Assessments at this time
 - changes to cohort students based on 17-18 EMIS reporting at this time
 - substitute tests for out of state and non public transfer students (EOCs with score not reported of reasons of Y or 2)
 - Report all assessments and the highest graduation points will be used
 - Data must be reported to EMIS to be included in the reports



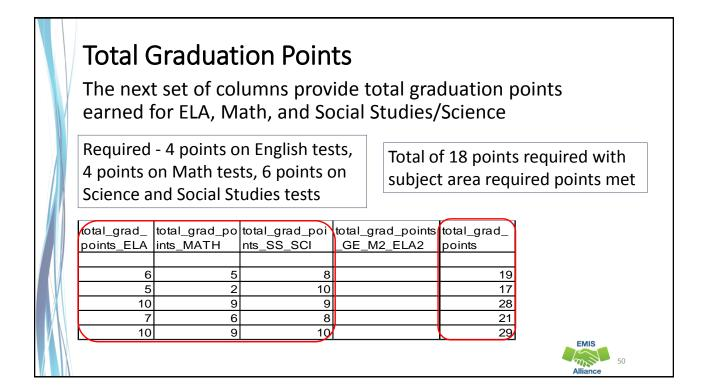
2019 Graduation Pathway Reports Ohio's State Test Pathway 2019_GRAD_Cohort-EOC-Path-Req-Stat_2019XXXX.xls 2019_GRAD_Cohort-EOC-Asmnt-Detail_2019XXXX.xls 2019_GRAD_Cohort-Non-EOC-Pts-Detail_2019XXXX.xls College and career readiness tests pathway 2019_GRAD_Cohort_SAT-ACT_Path_Req_stat_2019XXXX.xls Industry-recognized credential and score on workforce readiness test pathway 2019_GRAD_Cohort_WK-IndCred_Path_Req_stat_2019XXXX.xls



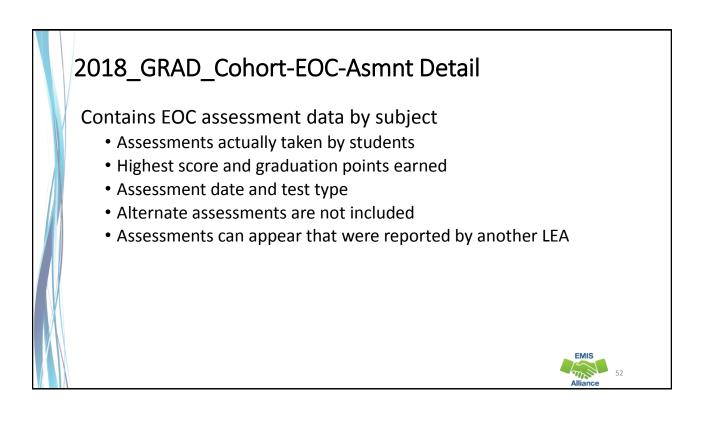
Ohio's State Test Pathway, cont'd Each student is evaluated against total graduation points required in Math English Language Arts Social Studies and Science Each student is evaluated against the total graduation points required across all subjects If pathway is met, the report will indicate a pathway met of "YES"

20	018_0	GRAD	_Col	nort-EOC-P	ath	n-Re	eq-Sta	t_2018	BXXXX.	xls
					•		s by coh		contains	
	LEA_IRN	BLDG_IRN	Result	Result_Description	Se	verity	L2_rec_type	ssid	cohort_year	
	10101	_		Current graduation stat			GRAD_0004		2018	
	10101			Current graduation stat			GRAD_0004	AR6646862	2018	
	10101			Current graduation stat			GRAD_0004	AU4604626	2018	
	10101		GR0000	Current graduation stat	us I		GRAD_0004	AU6288608	2018	
	10101			Current graduation stat			GRAD_0004	BE6602800	2018	
	10101		GR0000	Current graduation stat	us I		GRAD_0004	BI8402208	2018	
					-					
	Result	t, Result	Desci	ription, and Sev	verit	v				
		-		contain default		•				
									Alliance	48

/1	•	o the ri	•	e next	10 col	umns	contai	n grad	uation	point	S
e	arned b	y subje	ct								
• G	raduati	on poin	ts ara	calcula	atod fra	nm acc	accme	nts an	d grad	lustion	`
		•					essine	iiits ai	iu grau	luation	I
e	kemptio	ons that	are re	portec	d to EN	/11S					
			1								
		1									
					ared points	arad points	arad noints	arad points	arad points	ared points	grad points
		grad points	grad points	grad points	grad points					yiau points	
ssid	cohort_ye		grad_points _GEOM	grad_points _MTH1	_MTH2	_ELA1	_ELA2	_HIST	_GOVM	_PHYS	_BIOL
ssid AG0882		grad_points ar _ALG1 18									
	2220 20	ar _ALG1									
AG0882	2220 20 5862 20 4626 20	ar _ALG1 18 18 4 18 4									
AG0882 AR6646 AU4604 AU6288	2220 20 5862 20 4626 20 3608 20	a <mark>r _ALG1</mark> 18 18 4 18 4 18 4	_GEOM 1 2 5	_MTH1			_ELA2 2				
AG0882 AR6640 AU4604	2220 20 6862 20 4626 20 3608 20 2800 20	ar _ALG1 18 18 4 18 4	_GEOM 1	_MTH1			_ELA2 2 5				



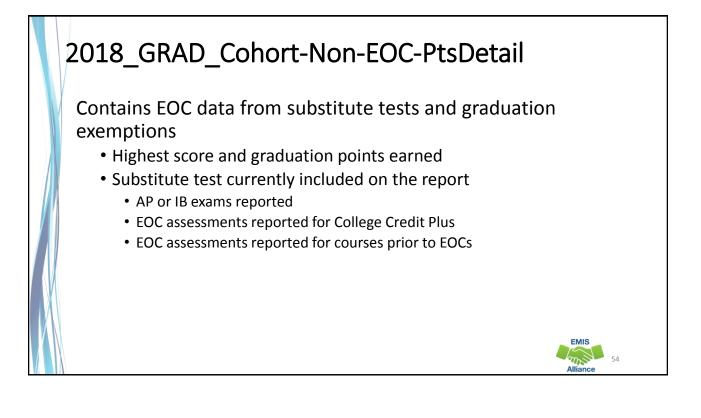
	угант	way M	el				
	ns to the f net or not	0	f the repo	rt indicate	e if the pa	thway ha	S
• When not bee	•	he met po	oints colu	mns will ir	ndicate wl	hich area	has
			met_points_				
	met_points_					met_EOC_p	
ELA	MATH	SS_SCI	A2	oints	oints	athway	4
					VEO	YES	4
YES	YES	YES		18	YES	ILO	
YES YES	YES NO	YES YES			NO	NO	-
	-	-		18		-	-
YES	NO	YES		18 18	NO	NO	-

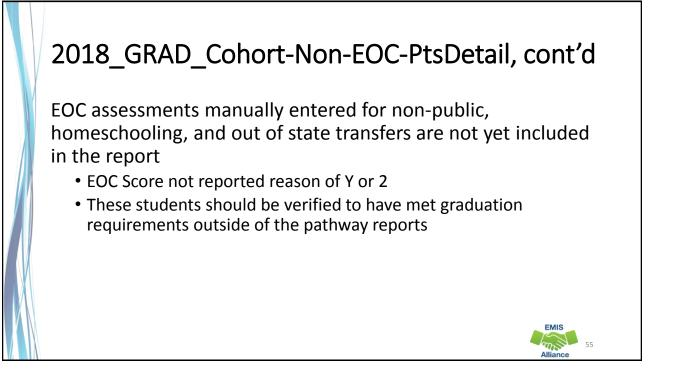


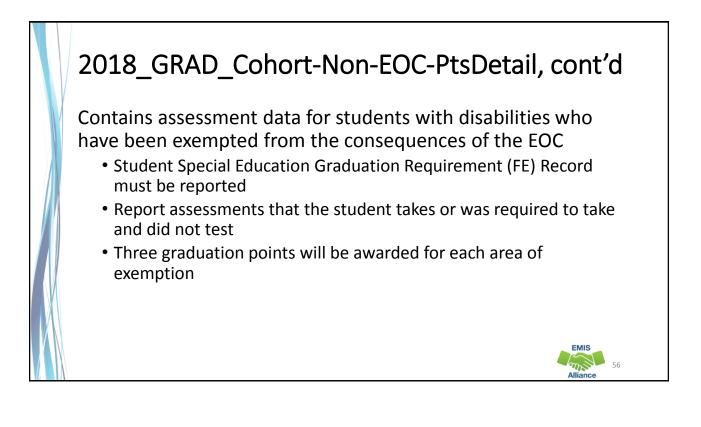
EOC Assessment Detail

Report contains the highest score and graduation points along with the test type and test date in all ten assessment areas

							req_test_t
re_EOC_	nts_EOC	te_EOC_	type_EO	re_EOC_	nts_EOC	te_EOC_	ype_EOC
ALG1	_ALG1	ALG1	C_ALG1	GEOM	_GEOM	GEOM	_GEOM
				680	2	12/1/2016	STR
725	4	12/1/2017	STR	648	1	12/1/2017	STR
				690	2	5/1/2017	STR
802	4	4/1/2015	STR	756	5	5/1/2016	STR
715	3	5/1/2016	STR	723	3	5/1/2017	STR
757	5	12/1/2015	STR	745	4	5/1/2016	STR
708	3	5/1/2016	STR	706	3	5/1/2017	STR

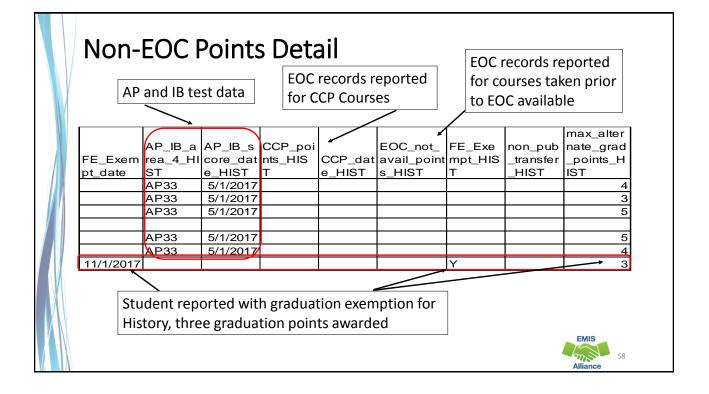






2018_GRAD_Cohort-Non-EOC-PtsDetail, cont'd

- Based on the highest number of graduation points earned via a substitute test or a special education exemption, the maximum alternate graduation points for each assessment area will be included on the report
- Assessments can appear that were reported by another LEA
- Not all substitutes apply to all subject areas
- For additional information on substitute tests refer to http://education.ohio.gov/Topics/Ohio-s-Graduation-Requirements/18-Points-on-State-Tests



College and career readiness tests pathway 2018_GRAD_Cohort_SAT-ACT_Path_Req_stat_2018XXXX.xls Contains highest score earned across all administrations of the ACT or SAT ACT test scores are used for Reading, Math, and English SAT test scores are used for Reading, Math, and Writing Remediation free scores will be indicated on the report as "YES" If no points have been reported in an assessment area, the data for that student in that assessment area will be blank When a pathway is met for ACT or SAT, the report will indicate "YES"

2018_GRAD_Cohort_SAT-ACT_Path_Req_stat

- This is a section of the report that contains ACT data
- ACT scores and the date of the exam appear along with a Yes or No value to indicate a remediation free score

									()
ACT_sco	ACT_remed	ACT_M_	ACT_sco	ACT_remed_	ACT_R_d	ACT_sco	ACT_remed	ACT_EN	ACT_rem
re_M	_free_M	date	re_R	free_R	ate	re_ENG	_free_ENG	G_date	ed_free
25	YES	3/1/2018	20	NO	3/1/2018	19	YES	3/1/2018	NO
16	NO	3/1/2018	22	YES	3/1/2018	15	NO	3/1/2018	NO
18	NO	3/1/2018	32	YES	3/1/2018	26	YES	3/1/2018	NO
31	YES	10/1/2017	36	YES	10/1/2017	36	YES	10/1/2017	YES
23	YES	4/1/2018	30	YES	3/1/2018	28	YES	4/1/2018	YES

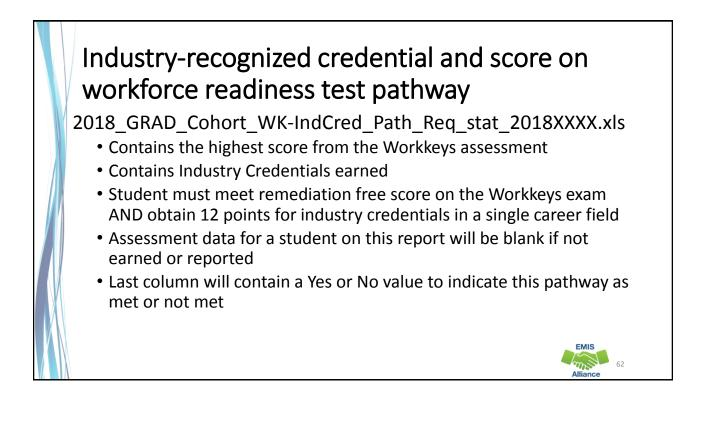


61

2018_GRAD_Cohort_SAT-ACT_Path_Req_stat

- This is a section of the report that contains SAT data
- SAT scores and the date of the exam appear along with a Yes or No value to indicate a remediation free score
- Final column indicates if the student has met the pathway with a Yes or No value

0.4 T	0.4 T	0.1 T 14	0.4 T	0.4 T		0.4 T	0.4.T	0 A T 14/	0.1T	107 01T
_	_		_	_		_	SAT_remed		_	
re_M	d_free_M	date	re_R	d_free_R	ate	re_W	_free_W	date	ed_free	emed_free
	NO			NO			NO			NO
	NO			NO			NO			NO
	NO			NO			NO			NO
	NO			NO			NO			YES
	NO			NO			NO			YES
									EMIS	




	Work	Key	/S	workkey core LC			workkey_da e LCIF	t workkey_ score_M	, , , , , , , , , , , , , , , , , , , ,	workkey_ date M	workk	ey_work Rmet		rkkey_ te R	met_v key_r	
	Version 1		1	0010_20	NO		0_2011	00010_M	NO	duto_m	00010	_nt mot_ NO	it du	<u></u>	NO	<u> </u>
		•		NO				NO			NO			NO		
					NO		-		NO			NO			NO	
	WorkKeys		/S	workkey score_/	A sco	kkey_ re_GL	workkey_ score_W		T workke			workkey date_AN	_	GLI	workk date_	
Version 2		2	MTH	IT		DOC	Н	met_GI			ТН	Т		OC		
	Indu	ctru	Crode	entials]							Pathv	vay M	et		
	muu	stiy	Creue													cre
		_		_	_	_	ots cred_pts		_, _	_	_	pts cred_p	_			-
_Ag	_Ar	t	_Bus_fin	_Const _	Edu	_Engn	r _Hlth	Hosp_tour	um_svcs	_IT	_Law	_Man	_Tran	s nts. NO		et NO
														NO		NO
														NO		NO

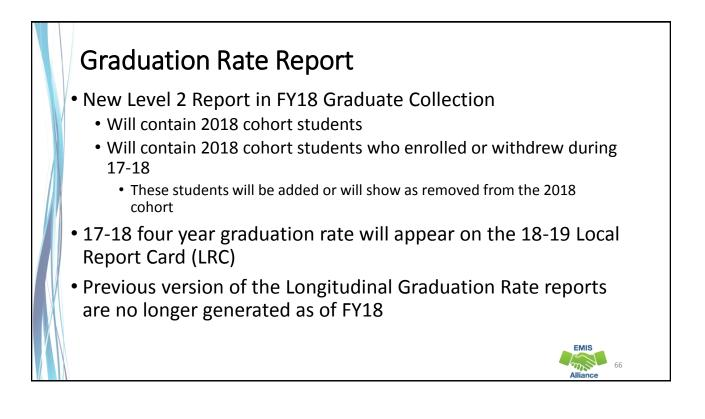


Graduation reports contain EMIS data that is used to determine if the student has met one or more graduation pathways. The data should be reviewed now to look for additional EMIS data that still needs to be reported.

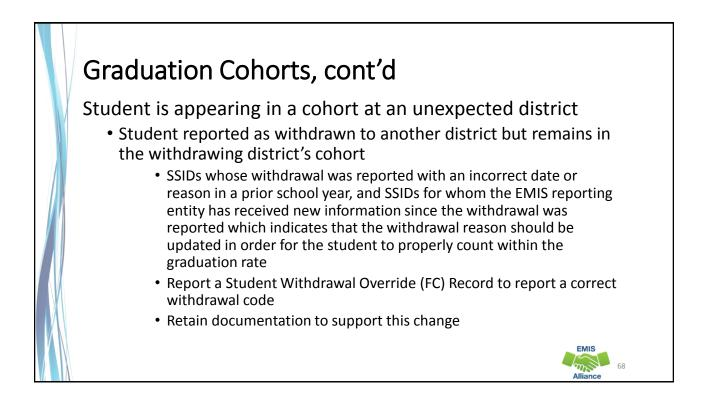
- Are all expected 2018 cohort students appearing on the reports?
- Is there EMIS data missing from the report that needs to be reported?
- Are these reports being shared with others in the district to verify accuracy and completeness of the data?

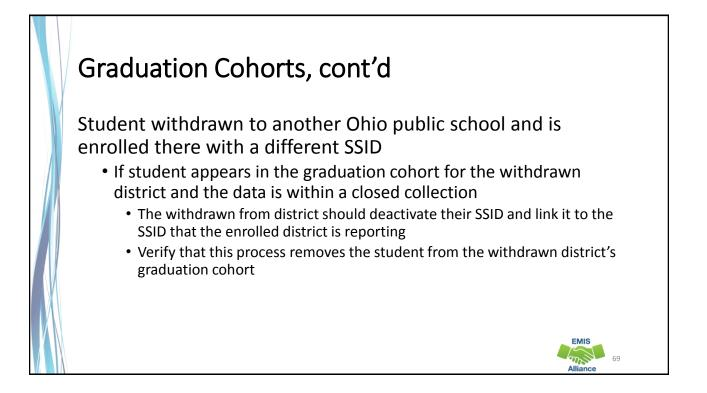


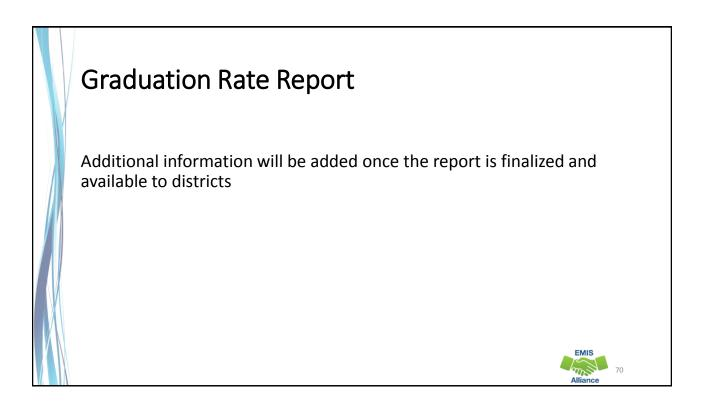


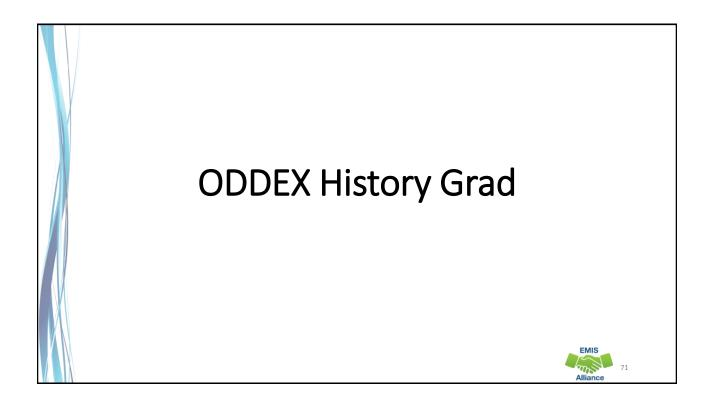


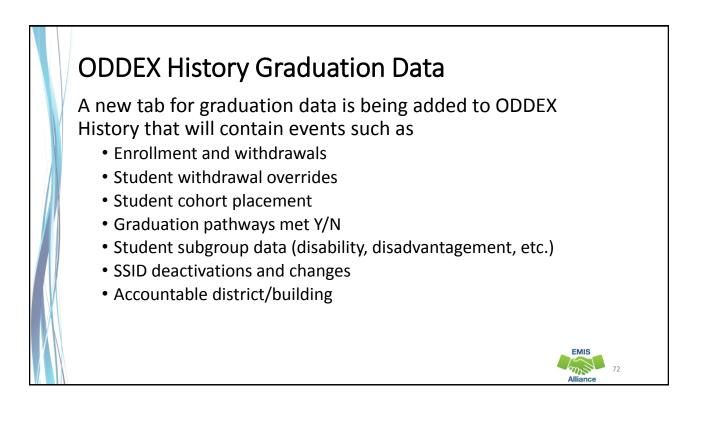
Graduation Cohorts A cohort refers to a group of students who are expected to graduate on time during a specific school year • If the student was placed into a cohort in FY14 or prior, they will remain in that cohort If reported in FY14 as a ninth grader, the student would have been in the 2017 cohort Continuously enrolled students will be placed into a cohort based on grade level (first time reported in 9th grade) Students reported for the first time in FY15, FY16, or FY17, ODE looks for this SSID enrolled anywhere in a prior year • If found in a prior year, grade level is used to determine the student's cohort • If not found in a prior year, Fiscal Year Began Ninth Grade is used to determine the student's cohort Check the student's grade level and Fiscal Year Began Ninth Grade value Check the student's data in ODDEX to determine when they were placed into a cohort

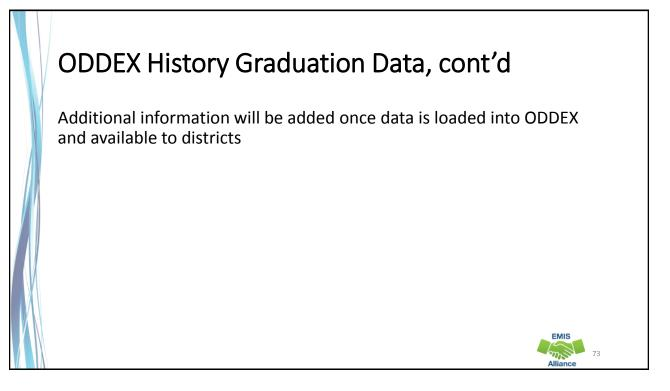












Summary

Graduation reports are undergoing extensive changes in FY18 some of which are still in process. Districts should continue reporting updated graduate data and monitor current reports. The new graduation report will be available in the data collector which will require an updated version of the Graduate Collection. Watch for an EMIS Newsflash and review the release notes from the updated version. This presentation will be updated as additional information is received.



Resources

- Current EMIS Manual
 - ODE Home > Topics > Data > EMIS > Documentation > EMIS Manual
- Graduation Requirements
 - ODE Home> Topics > Ohio's Graduation Requirements > Earning an Ohio High School Diploma for the Class of 2018
- Your ITC
- If you have questions about graduation requirements, call (614) 466-1317 or send an email to gradrequirements@education.ohio.gov

