Troubleshooting Career Technical Education (CTE) Reports



Overview

CTE reports are generated using EMIS data reported by Local Education Agencies (LEAs) who report CTE data. Potential and actual CTE FTE values for students enrolled in CTE programs appear on the reports. Student, course, and staff errors for CTE programs are included on separate CTE reports. This presentation will provide data verification and error resolution guidance.



Outline

- Accessing and Formatting Level 2 CTE Reports
- Understanding the CTE FTE Detail Report
- Connecting the CTE FTE Detail Report and the CTE Error Detail Reports
- Troubleshooting the CTE Error Detail Reports
- Understanding the CTE Summary Reports
- Requesting CTE Overrides
- Introducing New CTE Reports



Accessing and Formatting CTE Reports



CTE Reports

Data Collector Level 2 Reports

- Initial and Final Staff and Course (L) Collections
- Calendar (C) and Student (S) Collections
- Updated nightly with data submitted as of 5pm





CTE Level 2 Reports

- (CTEA-000) CTE FTE Detail
 - Full detail report by student and course
 - Indicates which students have errors on any of the error detail reports
- (CTEA-001) CTE Student Error Detail
 - Report of students with Error Result Codes
- (CTEA-002) CTE Course Error Detail
 - Report of courses with Error Result Codes
- (CTEA-003) CTE Staff Error Detail *New for FY18*
 - Report of staff with Error Result Codes



CTE Summary and Override Reports

- (CTEA-004) CTE FTE Summary by Course
 - Summary report by course with Course Potential and Actual FTEs
- (CTEA-005) CTE FTE Summary by Category
 - Summary report by FTE Fund Pattern Code and CTE Fund Category with Course Potential and Actual FTEs
- (CTEA-006) CTE Approved Overrides
 - Report of overrides approved by the Office of Career Tech and applied to the CTE funding process



CTE FTE Daily Summary Reports

- (CTEA-007) CTE FTE Daily Summary Report Students District is Educating
 - Contains CTE FTEs summed by CTE Fund Category Number
- (CTEA-008) CTE FTE Daily Summary Report Students Initially Funded at District
 - Contains CTE FTEs summed by Result Code and CTE Fund Category Number
- (CTEA-009) CTE FTE Daily Summary Report Transfers
 - Contains CTE FTEs summed by Result Code and CTE Fund Category Number



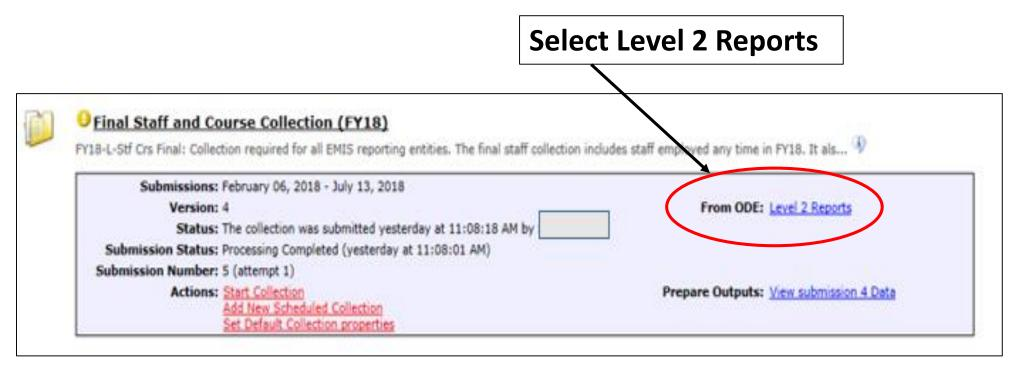
NEW CTE Reports – Under Construction

- Concentrators
- Participants
- Assessments
- Enrollment Now available as CTE FTE Daily Summary Reports
- CTE Report Card Measures



Accessing CTE Reports

CTE reports are available in Staff and Course (L) Collections





Accessing CTE Reports, cont'd

	Level 1 Reports Level 2 Reports Received Files Level 2 Reports Level 2 Reports Level 2 Reports						ta	The Level 2 Reports link will take you to the Reports tab and to Level 2 Reports					
Open individual reports	Stf Crs Final		t Upda	Activit ted on	Data Set: All V y Within: All or after: includes:	~	ool Year: All 🗸	Category: All	~				
or "Generate a single .zip file for all reports"	t O Category	O Data	Set O	None			File Format: CSV	O HTML	(Total Count: 9)				
Collection Request / Report Name LEA	Fatal	Critical W	/arn	Info	Total Category	Data Set	Process Date	Last Upd Date					
Final Staff and Course Collection (FY18) (2018L2FNL) (CTEA-000) CTE FTE Detail	174	102	0 3	306	2582 Funding	L	05/12/18 00:00	05/13/18 00:00	(Count: 9)				
(CTEA-000) CTE Student Error Detail	109	0	0	0	109 Funding	- L	05/12/18 00:00	04/15/18 00:00					
C(TEA-002) CTE Course Error Detail	5	0	0	0	5 Funding	L	05/12/18 00:00	05/13/18 00:00					
C(TEA-003) CTE Staff Error Detail	Z	0	0	0	Z Funding	L	05/12/18 00:00	05/13/18 00:00	15 Unknown				
(CTEA-004) CTE FTE Summary by Course	0	0	0	295	295 Funding	L	04/22/18 00:00	05/17/18 00:00	13 on 04/20/18				
(CTEA-005) CTE FTE Summary by Category	0	0	0	295	295 Funding	L	04/22/18 00:00	05/17/18 00:00	13 on 04/20/18				
CTEA-007) CTE FTE Daily Summary Report - Students District is Educating	0	0	0	5	5 Funding	L	05/12/18 00:00	05/17/18 00:00	15 Unknown				
 (CTEA-008) CTE FTE Daily Summary Report Students Initially Funded at District 	0	0	1	<u>15</u>	16 Funding	L	05/12/18 00:00	05/17/18 00:00	15 Unknown				
CITEA-009) CTE FTE Daily Summary Report Transfer	0	0	1	<u>30</u>	31 Funding	L	05/12/18 00:00	05/04/18 00:00	15 Unknown				
Generate a single.zip file for all reports port report information to a .csv	file									EMIS			

11

Alliance

Opening CTE Reports

reports (.csv), you must select a single Collection Request, or a such Category (and select a single LEA) CLE reports are in CCSV format and open with CSV format and open with Exceed ILEA: Collection Request: PTIE-LSH Image: Collection Request: Image: Collection Request: <th>Choose the filter criteria then click the Show Reports link to genera</th> <th>Reports Level 1 Reports Level 2 Reports Received Files Level 2 Reports ate the list of Level 2 reports matching these</th> <th></th> <th></th> <th></th> <th></th> <th></th>	Choose the filter criteria then click the Show Reports link to genera	Reports Level 1 Reports Level 2 Reports Received Files Level 2 Reports ate the list of Level 2 reports matching these					
With Data Only: Exclude reports with 0 rows Norm Open Compets Norm Norm <t< th=""><th>Filter Options LEA: LEA: Collection Request: FY18-L-Stf C LEA IRN: Show closed collections</th><th>File Edit View Tools Help Organize • Extract all files</th><th>sqo2 · Le foi</th><th>rmat</th><th>and op</th><th>en with Exc</th><th>el</th></t<>	Filter Options LEA: LEA: Collection Request: FY18-L-Stf C LEA IRN: Show closed collections	File Edit View Tools Help Organize • Extract all files	sqo2 · Le foi	rmat	and op	en with Exc	el
 Final Staff and Course Collection (FY18) (2018L2FNL) CTEA-000) CTE FTE Detail (CTEA-001) CTE Student Error Detail (CTEA-002) CTE Course Error Detail (CTEA-002) CTE Student Error Detail (CTEA-003) CTE Staff Error Detail (CTEA-004) CTE FTE Summary by Course 	Display Options Group By: O Collection Request O LEA O Level 2 Report Show Reports Restore Defaults Reset Date textboxes	Favorites Favorites Posktop CTEA-000) CTE FTE Detail049 CTEA-001) CTE Student Er049 CTEA-002) CTE Course Er049 CTEA-003) CTE Staff Erro0490 CTEA-003) CTE Staff Erro0490 CTEA-004) CTE FTE Summar0 COMDITIVE for E CTEA-005) CTE FTE Summar0 Desktop v v	Microsoft Excel Comma Microsoft Excel Comma Microsoft Excel Comma Microsoft Excel Comma Microsoft Excel Comma Microsoft Excel Comma		No 431 KB 92 No 4 KB 83 No 5 KB 84 No 2 KB 82 No 16 KB 84 No 1 KB 63	% 3/21/2018 10:56 AM % 3/21/2018 10:56 AM	
C(CTEA-006) CTE Approved Overrides an override report L 02/13/18 00:00 03/20/18 00:00 2 on 02/13/18 EFMI	 Final Staff and Course Collection (FY18) (2018L2FNL) <u>(CTEA-000) CTE FTE Detail</u> <u>(CTEA-001) CTE Student Error Detail</u> <u>(CTEA-002) CTE Course Error Detail</u> <u>(CTEA-003) CTE Staff Error Detail</u> <u>(CTEA-004) CTE FTE Summary by Course</u> <u>(CTEA-005) CTE FTE Summary by Category</u> 	nis LEA ceived all three ror reports and	L L L	03/13/18 00:00 03/13/18 00:00 03/13/18 00:00	03/12/18 00: 03/20/18 00: 03/20/18 00: 03/21/18 00:	00 9_Unknown 00 8_on_03/13/18 00 8_on_03/13/18 00 8_on_03/13/18 00 8_on_03/13/18 00 9_Unknown	

Alliance

12

Open CTE FTE Detail Report

From the Level 2 Reports screen or the ZIP file, open the CTE FTE Detail Report

[Name	Туре	Compress	Pass	Size	Ratio	Date modified
\triangleleft	(CTEA-000) CTE FTE Detail049	Microsoft Excel Comma S	37 KB	No	431 KB	92%	3/21/2018 10:56 AM
	(CTEA-001) CTE Student Er049	Microsoft Excel Comma S	1 KB	No	4 KB	83%	3/21/2018 10:56 AM
	(CTEA-002) CTE Course Err049	Microsoft Excel Comma S	1 KB	No	5 KB	84%	3/21/2018 10:56 AM
	(CTEA-003) CTE Staff Erro0490	Microsoft Excel Comma S	1 KB	No	2 KB	82%	3/21/2018 10:56 AM
	(CTEA-004) CTE FTE Summar0	Microsoft Excel Comma S	3 KB	No	16 KB	84%	3/21/2018 10:56 AM
	(CTEA-005) CTE FTE Summar0	Microsoft Excel Comma S	1 KB	No	1 KB	63%	3/21/2018 10:56 AM
	(CTEA-006) CTE Approved O0	Microsoft Excel Comma S	7 KB	No	72 KB	92%	3/21/2018 10:56 AM



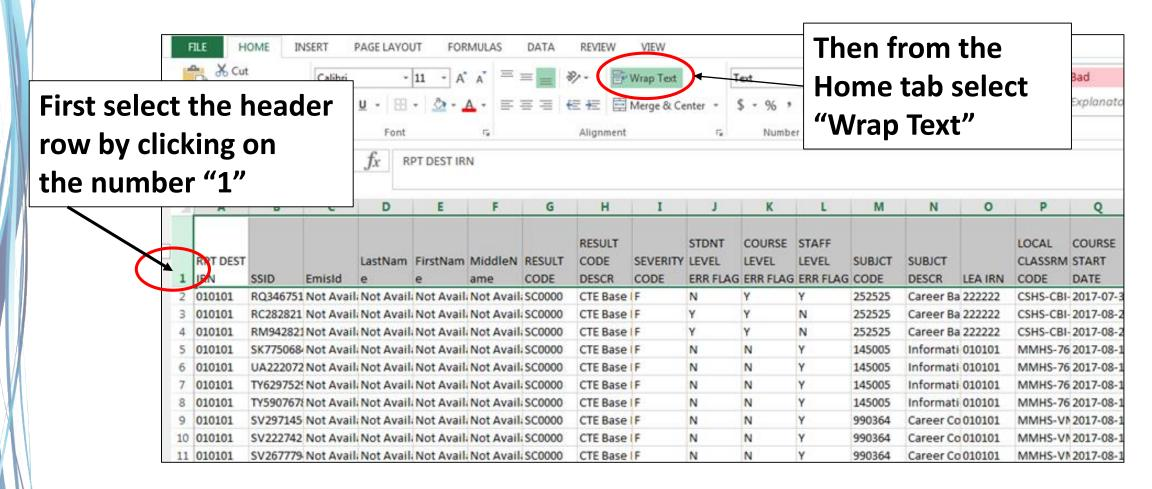
Formatting the CTE FTE Detail Report

The next series of slides will demonstrate these Excel basics

- Wrap text header row
- Freeze top row
- Expand all columns
- View formatted report with default sort
- Apply filters

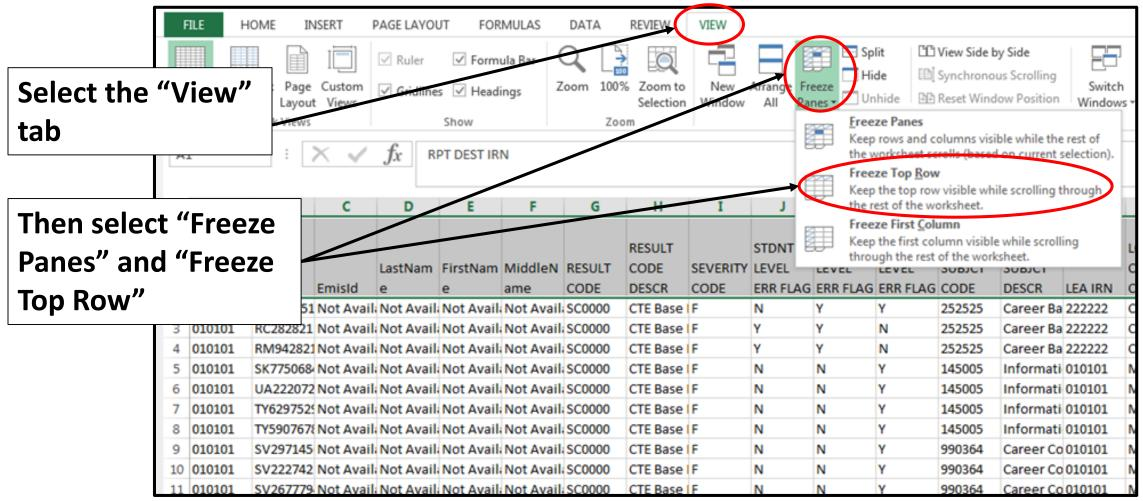


Wrap Text Header Row



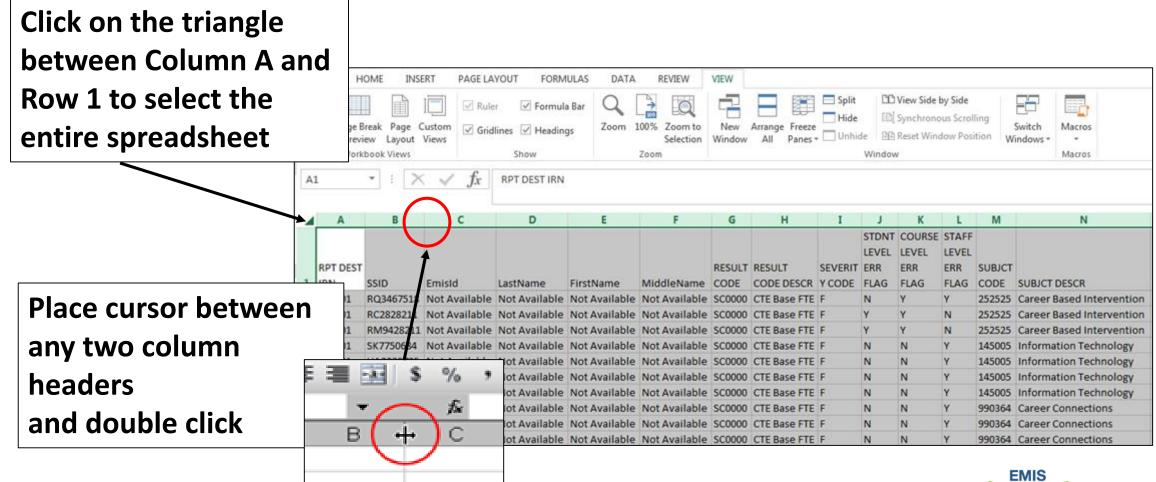


Freeze Top Row





Expand all Columns





Apply Filters

From the "Data" tab choose "Filter"		Other rces + Connect	Refresh	IULAS DATA Connections Properties Edit Links nections	REVIEW ⊉↓ <mark>∡ 2</mark> ∡↓ Sort Sort 8	Ref R	dimmend .	tto Flas	h Rem I Dupli	nove D cates Valid	Data C Data C Data Too	Consolidat	e What-If Relationships Gr Analysis *
A	В	С	D	E	F	G	Н	I	J	K	L	M	N
Filters will be	SID 💌	Emisld	LastName 💌	FirstName 💌	NiddleNam *		RESULT	SEVERIT		LEVEL ERR	LEVEL ERR	SUBJCT	SUBJCT DESCR
available to	Q3467518			Not Available					N	Y	Y	252525	Career Based Intervention
coloct in coch	C2828211	and the party of the second seco	The second	Not Available					Y	Y	N	President of the Party land	Career Based Intervention
select in each		Not Available							Y	Y	N		Career Based Intervention
column header	K7750684 A2220725 K6297529	Not Available	Not Available	Not Available Not Available Not Available	Not Available	SC0000	CTE Base FTE	F	N N N	N N N	Y Y Y	145005	Information Technology Information Technology
8 010101	TY5907678			Not Available					N	N	Y Y		Information Technology Information Technology
9 010101	SV2971456			Not Available					N	N	Ŷ		Career Connections
10 010101	SV2227421	Not Available	Not Available	Not Available	Not Available	SC0000	CTE Base FTE	F	N	N	Y	990364	Career Connections
11 010101	SV2677794	Not Available	Not Available	Not Available	Not Available	SC0000	CTE Base FTE	F	N	N	Y	990364	Career Connections



Quick Check

CTE reports contain a large amount of data and should be reviewed often. Knowing how to prepare the reports using Excel can make the data review process much easier. Saving your work between reviews can be helpful in troubleshooting issues over time.

- Are you able to access your most recent CTE reports?
- Can you format the CTE reports to prepare them for review?
- Did you add filters to all columns as we work through the reports in upcoming slides?



Understanding the CTE FTE Detail Report



CTE FTE Detail Report

Contains rows of CTE data by student and by each CTE course they are enrolled

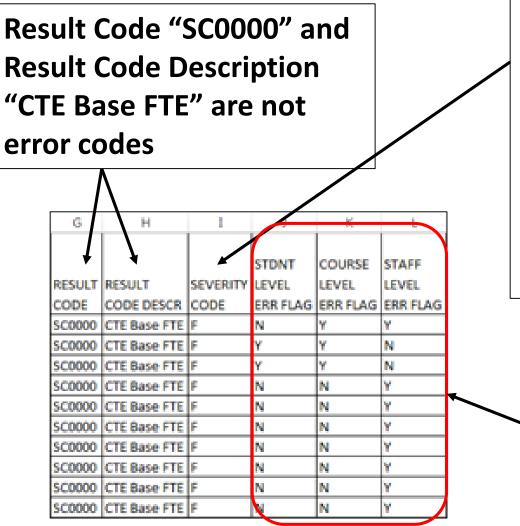
 Students with changes to their Student Standing (FS) and/or Student Attributes Date Effective (FD) Records can have multiple rows of data on the CTE FTE Detail Report

The first column contains the IRN of the LEA receiving the report

	A B		8	C	D	E	F
	RPT DEST	S	5ID	EmisId	LastName	FirstName	MiddleName
2	010101	R	Q3467518	Not Available	Not Available	Not Available	Not Available
3	010101	R	2828211	Not Available	Not Available	Not Available	Not Available
4	010101	R	M9428211	Not Available	Not Available	Not Available	Not Available
5	010101	5	(7750684	Not Available	Not Available	Not Available	Not Available
	010101	U	A2220725	Not Available	Not Available	Not Available	Not Available
7	010101	T	(6297529	Not Available	Not Available	Not Available	Not Available
2	010101	T	(5907678	Not Available	Not Available	Not Available	Not Available
5	010101	5	/2971456	Not Available	Not Available	Not Available	Not Available
10	010101	5	/2227421	Not Available	Not Available	Not Available	Not Available
11	010101	S	12677794	Not Available	Not Available	Not Available	Not Available



CTE FTE Detail Report Data, cont'd



The Severity Code is set based on a comparison between the original FTE and the adjusted FTE

- CTE FTEs with an "F" Fatal Severity Code are reduced to zero
- CTE FTEs with a "C" Critical Severity Code are reduced but not to zero
- CTE FTEs with an "I" Information Severity Code are not reduced

In an upcoming slide we will talk about the relationship between the CTE FTE Detail Report and the Error Detail Reports



CTE FTE Detail Report Course Data

This section of the report contains some of the course data that is used to generate the student CTE FTE

	м	N		0	P	Q	R
	SUBJCT	SUBJCT DESCR		LEA IRN	LOCAL CLASSRM CODE	COURSE START DATE	COURSE END DATE
	252525	Career Based In	tervention	222222	CSHS-CBI-01	2017-07-31 00:00:02.0	2018-06-22 00:00:00.0
	252525	Career Based In	tervention	222222	CSHS-CBI-02	2017-08-28 00:00:00.0	2018-06-01 00:00:00.0
	252525	Career Based In	tervention	222222	CSHS-CBI-03	2017-08-22 00:00:00.0	2018-06-01 00:00:00.0
	145005	Information Tex	chnology	010101	MMHS-7600-02	2017-28-16 00:00:00.0	2018-05-31 00:00:00.0
	145005	Information Ter	hnology	010101	MMHS-7600-02	2817-08-16 00:00:00.0	2018-05-31 00:00:00.0
'he LE	EA IRN	l is that of	hnology	010101	MANUS 7000.02	2017 08 16 00:00-00 0	2018.05-31 00:00:00.0
			hnology	010101	The Course Start	and End Dates	31.00:00:00.0
he ec	lucati	ng LEA	ons	010101			31.00:00:00.0
			ons	010101	are reflective of	the course	31 00:00:00.0
	990364	Career Connect	ions	010101			31 00:00:00.0
-					regardless of wh	en the student	
					was enrolled in t	he course and c	come _{EMIS}
					from the Course	Master (CN) Re	

Alliance

CTE FTE Detail Report Course Data, cont'd

Additional columns containing course data are further to the right side of the report

AC	AD		AE	AF	AG	AH	AI
	OURSE ENRL END ATE			DLVR METHOD CODE	1.1.1.1	SCHD INSTR HOUR COUNT	LOC IRN
2017-07-31 00:00:00.0 20	917-09-28 00:00:0	0.0	VN	FF	3	540	222222
2017-08-25 00:00:00.0 20	017-12-21 00:00:0	0.0	VM	FF	3	60	222222
2018-01-08 00:00:00.0 20	018-06-01 00:00:0	0.0	VM	FF	3	120	222222
The Course Enrollment Start and End	atch h	0.0	VM	FF	3	60	010101
The course Enronment Start and Ent		0.0	VM	FF	3	60	010101
reflect a student's actual enrollment	: dates 🔤	0.0	VM	FF	3	60	010101
	0:0	0.0	VM	FF	3	60	010101
in the course and come from the Stu	ident 🗔	0.0	VM	FF	3	40	010101
Course (CNI) Decord	0:0	0.0	VM	FF	3	40	010101
Course (GN) Record	0:0	0.0	VM	FF	3	40	010101



CTE FTE Detail Report Funding Data

The funding section of the report contains information as to how the funding flows and the CTE FTE values

• The next series of slides will review these columns

S	T.	U	V	W	×	Y.	Z	AA	AB	AK
FTE FUND PTTRN CODE	CTE FUND CAT NUMBER	LEGAL DIST OF RES IRN	STATE EQUIV GRADE LEVEL CODE	FTE START DATE	FTE END DATE	ORIG FTE	ADJSTD FTE	TRNSFR TO IRN	INIT FUND IRN	FTE INCL CODE
COMM	3	010101	12	2017-07-31 00:00:00.0	2017-09-28 00:00:00.0	0.114219	0	222222	010101	FULL
COMM	3	010101	11	2017-08-28 00:00:00.0	2017-12-21 00:00:00.0	0.029891	0	222222	010101	FULL
COMM	3	010101	11	2018-01-08 00:00:00.0	2018-06-01 00:00:00.0	0.070652	0	222222	010101	FULL
RGJV	1	010101	07	2017-08-16 00:00:00.0	2018-05-31 00:00:00.0	0.055556	0		010101	FULL
RGJV	1	010101	07	2017-08-16 00:00:00.0	2018-05-31 00:00:00.0	0.055556	0		010101	FULL
RGJV	1	010101	07	2017-08-16 00:00:00.0	2018-05-31 00:00:00.0	0.055556	.0		010101	FULL
RGJV	1	010101	07	2017-08-16 00:00:00.0	2018-05-31 00:00:00.0	0.055556	0		010101	FULL
RGJV	4	010101	08	2017-08-16 00:00:00.0	2018-05-31 00:00:00.0	0.037037	0		010101	FULL
RGJV	4	010101	08	2017-08-16 00:00:00.0	2018-05-31 00:00:00.0	0.037037	0		010101	FULL
RGJV	4	010101	08	2017-08-16 00:00:00.0	2017-11-09 00:00:00.0	0.012275	0		010101	FULL



CTE FTEs

Career Tech is funded though student CTE FTEs

- Students associated with multiple LEAs can appear on more than one CTE FTE Detail Report
 - For example, students who attend community schools will also appear on the resident district's CTE FTE Detail Report since the funding passes through the resident district
- CTE FTEs are calculated for each row on the report
 - Students can have multiple CTE FTEs calculated for the same course due to changes to their Student Standing (FS) or Student Attribute Effective Date (FD) Record



FTE Fund Patterns

- FTE Fund Pattern Codes
 - Indicate how the funds will flow for that specific CTE FTE row
 - Examples, RGJV, JVNR, OJVR, etc.
- Initially Funded IRN
 - CTE FTE funding initially goes to this IRN
- Transferred to IRN
 - CTE FTE funding will be transferred to this IRN
 - When blank, the funding goes to the Initially Funded IRN



Inclusion Codes

- Inclusion Codes indicate where the CTE FTE will be counted
 - FULL included in the ADM of the LEA receiving the report
 - NONE not included in the ADM of the LEA receiving the report
- Inclusion codes can be confusing as to where the ADM is actually counting
 - Example, the Inclusion Code is set to FULL for COMM students for both the district of residence and the community school



CTE Funding to Educating LEA

- FTE Fund Pattern Codes
 - RGJV Regular/ Other District and Regular JVSD
 - JVNR JVSD via Non-Resident Placement
 - OJVR Open Enrolled JVSD Counted in Resident (all within Jointure)
 - CTCR Contract Career Tech Community School to Resident District
- Initially Funded IRN is the educating LEA (same as LEA IRN Column)
- Transfer to IRN is blank



CTE Funding to DOR then Transferred

• FTE Fund Pattern Codes

- OPID Open enrolled JVSD via Intermediate District- Non-jointure
- OJVD Open enrolled direct to JVSD Non-jointure
- OPDD Open enrolled district to district
- COMM Community School Student
- STEM STEM District Student
- Initially Funded IRN is the legal district of residence
- Transfer to IRN is the educating LEA



CTE Funding to Sending LEA then Transferred

- FTE Fund Pattern Codes
 - CTID Contract Career Tech District via intermediate district (not open enrollment)
 - CTOP Contract Career Tech District via open enrollment
- Initially Funded IRN is the How Received IRN, from Student Standing (FS) Record, reported by the educating LEA
- Transferred to IRN is the educating LEA



CTE Funding to Sending LEA then Transferred

- FTE Fund Pattern Codes
 - CTVC Contract Career Tech JVSD and District to District
 - SPCO Special Education Co-op
- Initially Funded IRN
 - Is the How Received IRN reported by the educating LEA as long the How Received IRN is not a community school or STEM district
 - Is the District of Residence IRN if the How Received IRN reported by the educating LEA is a community school or STEM district
- Transferred to IRN is the educating LEA



Calculating CTE FTEs

- Original FTE
 - Calculated using student, course, and calendar EMIS data
- Adjusted FTE
 - Original FTE minus any adjustments applied from errors

V	X	Y	Z	AA	AB
					INIT
		(ADJSTD	TRNSFR	FUND
ATE	FTE END DATE	ORIG FTE	FTE	TO IRN	IRN
00:00:00.0	2017-09-28 00:00:00.0	0.11422	0	222222	010101
00:00:00.0	2017-12-21 00:00:00.0	0.02989	0	222222	010101
00:00:00.0	2018-06-01 00:00:00.0	0.07065	0	222222	010101



Original CTE FTE Calculation

Calculating the Original CTE FTE (aka Base or Potential CTE FTE)

- Numerator
 - (Student Course Days/Course Days) x Length of Scheduled Instruction
 - Student Course Days days enrolled in course using the student's assigned calendar
 - Course Days calendar days between course start and end from the Course Master (CN) Record
 - Length of Scheduled Instruction
- Denominator
 - Community Schools 920 hours
 - Other LEAs (including STEM districts) 1080 hours



Course Days

- Use the Calendar Display Report to calculate
 - Course Days
 - Student Course Days
- Access the Calendar_Display.csv file from the submission files (aka preview or review files) in the Calendar Collection

Student	Student		Student
Session	Session	Student	YTD
Days	Hours	YTD Days	Hours
1	6.17	4	24.68
5	30.85	9	55.53
5	30.85	14	86.38
5	28.68	19	115.06

Sum the Student Session Days for the length of the course and for time the student was enrolled in the course



Non-Community School Student Example

- Student enrolled in course for 180 days
- Course days equal 180
- Length of Scheduled Instruction is 360 hours

(Student Course Days/Course Days) x Length of Scheduled Instruction

1080 hours

<u>(180/180) x 360</u> = **0.333333**

1080



Community School Student Example

- Student enrolled in course for 172 days
- Course days equal 172
- Length of Scheduled Instruction is 360 hours

(Student Course Days/Course Days) x Length of Scheduled Instruction

920 hours

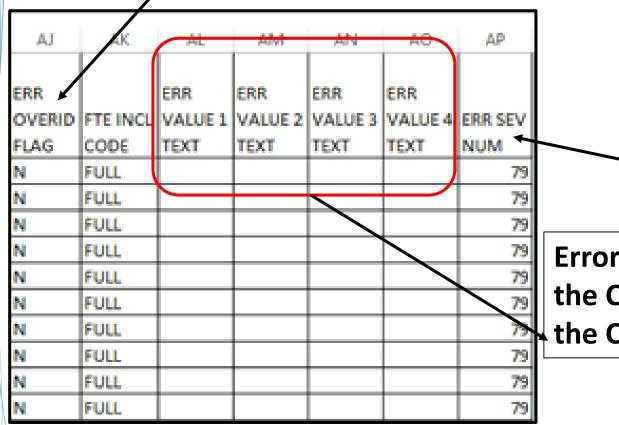
<u>(172/172) x 360</u> = 0.391304

920



Remaining Columns

The Error Override Flag column is being removed from this report



The Error Severity Number aligns with the Severity Code, however when working on this report, refer directly to the Severity Code

Error Value Text Columns are populated on the CTE FTE Error Detail reports and not on the CTE FTE Detail Report



Quick Check

The CTE FTE Detail Report contains data that should be verified. Errors should be corrected when possible. Review all of the data for accuracy and completeness.

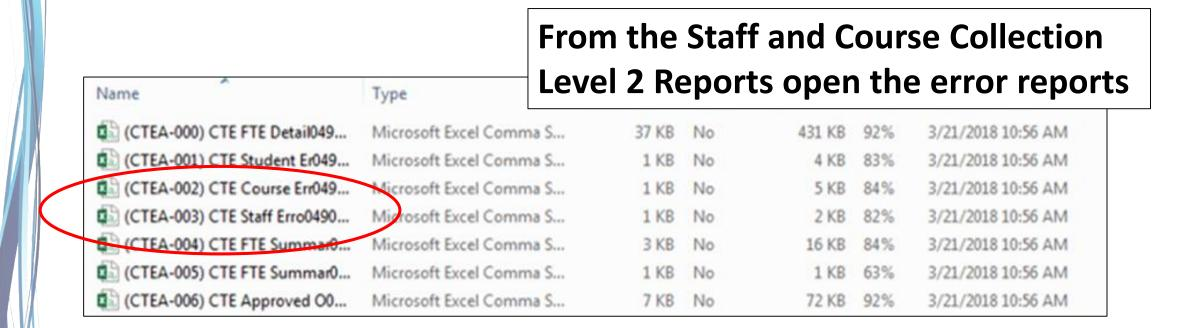
- Are all of your approved CTE program students appearing on the report?
- Are the CTE FTEs being calculated correctly?
- Can you confirm that the CTE FTE funding IRNs and FTE Fund Source codes are correct?



Connecting the CTE FTE Detail Report to the Error Detail Reports



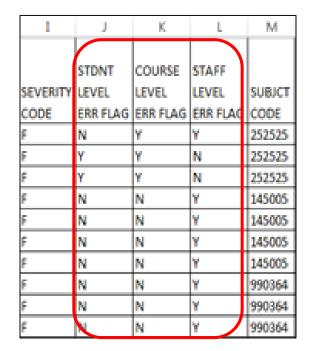
Open and Prepare the Error Reports





Tying the CTE Reports Together

- This example is a segment of a CTE FTE Detail Report
- Student, Course, and Staff Level Error Flags indicate on which error report to find the error



- Student Level Error Flag "Y" (CTEA-001) CTE Student Error Detail
- Course Level Error Flag "Y" (CTEA-002) CTE Course Error Detail
- Staff Level Error Flag "Y" (CTEA-003) CTE Staff Error Detail



CTE Student Error Detail Report

Student Level Error Flags of "Y" from the CTE FTE Detail Report will be listed on the CTE Student Error Detail Report with a Result Code that begins with "SC"

RPT DEST	RESULT		SEVERITY
IRN	CODE	RESULT CODE DESCR	CODE
010101	SC0001	CBI student not coded as disadvantaged	F
010101	SC0001	CBI student not coded as disadvantaged	F
010101	SC0001	CBI student not coded as disadvantaged	F
010101	SC0001	CBI student not coded as disadvantaged	F
010101	SC0014	Course CTE FTE is higher than student regular FTE	F
010101	SC0014	Course CTE FTE is higher than student regular FTE	F



CTE Course Error Detail Report

			Course Level Error Flags of "Y" from the CTE FTE Detail Report will be listed on the CTE Course Error	
			Detail Report with a Result	
RPT DEST	RESULT		Code that begins with "CS"	SUBJCT
IRN	CODE	RESULT CODE DESCR		CODE
010101	CS0001	Curriculum code reported is not	valid for the reported subject code	101300
010101	CS0001	Curriculum code reported is not valid for the reported subject code		101300
010101	CS0003	Course with curriculum code V3 not correlated to anchor course		
010101	CS0003	Course with curriculum code V3	not correlated to anchor course	101300
010101	CS0018	Correlated class missing for CBI course 2		
010101	CS0018	Correlated class missing for CBI	course	252525



CTE Staff Error Detail Report

Staff Level Error Flags of "Y" from the CTE FTE Detail Report will be listed on the CTE Staff Error Detail Report with a Result Code that begins with "SF"

	RPT DEST	RESULT		
	RN	CODE	RESULT CODE DESCR	
	10101	SF0002	Teacher does not have appropriate certificate/license to teach course	
(010101	SF0002	Teacher does not have appropriate certificate/license to teach course	
(010101	SF0004	Length of teacher scheduled instruction over 1080 hours	
(010101	SF0004	Length of teacher scheduled instruction over 1080 hours	
(Teacher does not have appropriate certificate/license to teach course	
(Teacher does not have appropriate certificate/license to teach course	



CTE Errors

- A student level error can reduce a single student's CTE FTE
- A course level error can reduce the CTE FTE for all of the students in the course
- A staff level error can reduce the CTE FTE for all students in courses that are effected by the staff error
- Currently all severity codes on the Error Detail Reports appear as fatal



Quick Check

The CTE FTE Detail Report uses Error Flags to indicate which Error Detail Report contains an error for that row of data. Sometimes an error is for a single student and sometimes an error relates to a classroom or classrooms of students.

- Can you find the Error Flag columns on the CTE FTE Detail Report and find the error on the associated student, course, or staff error report?
- Do your errors apply to single students or to groups of students?
- Have you applied filters to your error reports so that we can review each error in the next set of slides?



Troubleshooting the **CTE Error Detail Reports**



Student Errors

(CTEA-001) CTE Student Error Detail

• Report of students with Error Result Codes

In the next series of slides we will filter on the Result Code and discuss troubleshooting the errors

RPT DEST	RESULT		SEVERITY		
IRN 🔄	CODE	RESULT CODE DESCR	CODE 🔽	SSJD	-
010101	SC0001	CBI student not coded as disadvantaged	F	RO066624	8
010101	SC0001	CBI student not coded as disadvantaged	F	RO066624	18
010101	SC0001	CBI student not coded as disadvantaged	F	RO066624	8
010101	SC0001	CBI student not coded as disadvantaged	F	RO066624	8
010101	SC0001	CBI student not coded as disadvantaged	F	JB8220022	2
010101	SC0001	CBI student not coded as disadvantaged	F	JB8220022	2
010101	SC0001	CBI student not coded as disadvantaged	F	JB8220022	2
010101	SC0001	CBI student not coded as disadvantaged	F	JB8220022	2
010101	SC0014	Course CTE FTE is higher than student regular FTE	F	PN662286	52
010101	SC0014	Course CTE FTE is higher than student regular FTE	F	VW66046	00



CBI student not coded as disadvantaged or having a disability

- CTE FTE is reduced to zero (Fatal)
- For the duration of the student's enrollment in a Career Based Intervention Program (subject code 252525), disadvantgement must be reported as
 - academically disadvantaged, or
 - both academically disadvantaged and economically disadvantaged, or
 - both economically disadvantaged and with a disability condition
 - note that students with a disability_should not be reported as academically disadvantaged
- Refer to the FD section of the EMIS Manual for detailed reporting instructions for the disadvantaged and disability elements



Grade level not valid for curriculum code

- CTE FTE is reduced to zero (Fatal)
- If Curriculum Code is **NOT** VM CTE Middle Grade Course, students must be in grade levels 7 and higher
- Verify student state equivalent grade level reported on the Student Attribute Date Effective (FD) Record
- Grade level appears on the Student Error Detail report for quick reference
- If the data is correct, the error remains



VP course does not have a valid subject code

- CTE FTE is reduced to zero (Fatal)
- Curriculum Code VP CTE Tech Prep Cooperative Program Anchor, reported for cooperative tech prep programs only where all students are required to be involved in paid work-site based instruction
- Verify that the subject code is valid for this VP course
- Refer to the CTE26 for this program and to the FY18 CTE Program and Assessment Matrix FY18 CT Program Matrix tab



V3 pre-apprenticeship or entrepreneurship course not correlated

- CTE FTE is reduced to zero (Fatal)
- Course with curriculum code V3-CTE Related/Correlated and subject code of
 - 990361 Entrepreneurship Skills or
 - 990363 Essential Skills for Business or
 - 990365 Pre-Apprenticeship
- Must be correlated to an anchor course with a curriculum code of
 - VT-CTE Tech Prep Non-Cooperative Based Anchor or
 - VP-CTE Tech Prep Cooperative Program Anchor
 - see list of subject codes options in the CTE FTE Report Explanation



Grade level not valid for curriculum code VM

- CTE FTE is reduced to zero (Fatal)
- Verify that the students in this VM CTE Middle Grade Course are in grades 07, 08 or 09
 - Verify student state equivalent grade level reported on the Student Attribute Date Effective (FD) Record
 - Grade level appears on the Student Error Detail report for quick reference
 - Verify that the curriculum code of VM is correct, see the CTE-26



Student's <u>course level CTE FTE</u> is greater than student's regular FTE

- CTE FTE is reduced (Critical)
- Occurs when the CTE FTE is greater than the regular base FTE
- CTE FTE is reduced to be no more than the base FTE
- Course-level FTE greater than student regular FTE due to
 - Incorrect student enrollment
 - Duplicate course reporting
 - Incorrect Length of Scheduled Instruction (CN100) for career tech course



Student's total CTE FTE is greater than student's regular FTE

- CTE FTE is reduced (Critical)
- If student's total adjusted CTE FTE is greater than their total regular base FTE multiplied by 1.1 then the student's total CTE FTE is reduced to be no more than the total regular base FTE multiplied by 1.1
- This occurs when the total length of instruction for the CTE courses taken by a student exceeds 1080 for traditional districts and JVSDs or 920 hours for community schools



Subject code not valid for curriculum code VA or VB

- CTE FTE is reduced to zero (Fatal)
- VA CTE Applied Academic and VB CTE Applied Academic Advanced Placement
 - Cannot be reported with subject codes
 - 050014 Intervention English
 - 050119 Intervention Reading
 - 111950 Intervention Mathematics
 - 110190 Transition to High School Mathematics
 - 150400 Intervention Social Studies
 - 132900 Intervention Science
- Verify the curriculum code and subject codes are reported correctly for this course as they appear on the CTE26



Student has a non-fundable fund pattern code

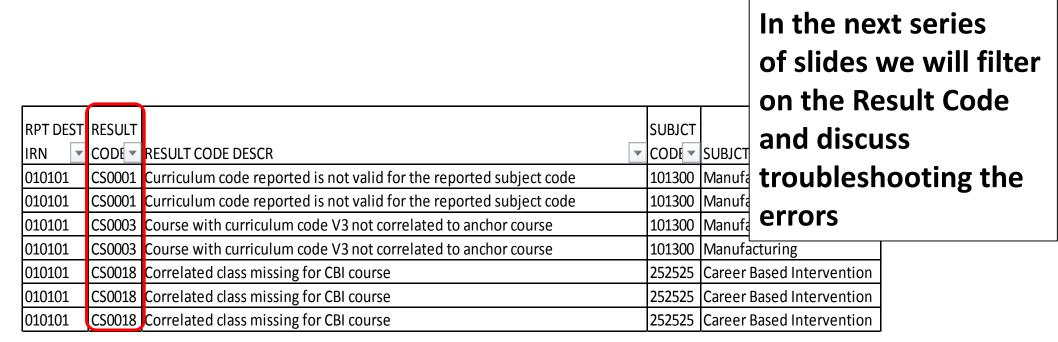
- CTE FTE is reduced to zero (Fatal)
- NFRG Non-fundable situation
- NFER Not fundable, based on errors in coding
- The student will appear with a non-fundable FTE Fund Pattern Code on the current Student Collection, Level 2 Reports, (FTED-001) FTE Detail Report
- Verify this student's EMIS coding on the Student Standing (FS) and Student Attribute Date Effective (FD) Records
- Verify EMIS student data in ODDEX History for shared students



Course Errors

(CTEA-002) CTE Course Error Detail

• Report of courses with Error Result Codes





Curriculum code reported is not valid for the reported subject code

- CTE FTE is reduced to zero (Fatal)
- Curriculum code and subject code combination reported for the course does not exist in the FY18 CTE Matrix
- Curriculum code 'PS' College Credit Plus (CCP) reported with a delivery method code other than 'CP' Career Tech College Credit Plus Course
- Valid curriculum codes for each subject code can be found in the FY18 CTE Program and Assessment Matrix



V3 course not correlated to an anchor course

- CTE FTE is reduced to zero (Fatal)
- Course is reported as V3 CTE Related/Correlated and not correlated to
 - VN CTE Non-Cooperative Based Anchor or
 - VC CTE Cooperative Program Anchor or VT CTE Tech Prep Non-Cooperative Based Anchor or
 - VP CTE Tech Prep Cooperative Program Anchor
- Check the CTE26 and add the appropriate CTE Correlated (CV) Record



Instructional hours reported are less than the minimum hours required

- CTE FTE is reduced to zero (Fatal)
- FTE will be reduced if the hours reported are less than the minimum hours allowed per the CTE Program and Assessment Matrix
- Verify CTE Hours of Scheduled Instruction on the CTE-26
- Check the 2018 CTE Program and Assessment Matrix



Instructional hours reported are greater than the maximum hours allowed

- CTE FTE is reduced (Critical)
- FTE will be reduced to the max hours allowed per the CTE matrix
- Verify CTE Hours of Scheduled Instruction on the CTE-26
- Check the 2018 CTE Program Matrix for maximum hour values
- Do Mapped Local Classroom Code (CM) Records need to be reported?
 - Refer to EMIS Manual Section 4.6 Mapped Local Classroom Code (CM) Record for guidance



Non-Academic course with curriculum code VA or VB not valid for funding

- CTE FTE is reduced to zero (Fatal)
- VA-CTE Applied Academic or VB-CTE Applied Academic Advanced Placement
- Subject code must begin with
 - 05 English Language Arts
 - 11 Mathematics
 - 13 Science
 - 15 Social Studies
- Check the subject code being reported against what appears on the CTE26



Course Error Result Code CS0018 * DISABLED FOR FY18*

Correlated class missing for CBI course

- CTE FTE is reduced to zero (Fatal)
- CBI anchor course reported with subject code 252525 and
 - VC CTE Cooperative Program Anchor or VN CTE Non-Cooperative Based Anchor
- must be correlated to a V3 CTE Related/Correlated that is reported with a subject code of
 - 252525 Career Based Intervention, 250510 CBI Language Arts, 250519 CBI Reading, 251110 CBI Mathematics, 251310 CBI Science, 251510 CBI Social Studies
- Check the CTE 26 and the CTE Program and Assessment Matrix
- Report a CTE Correlated Class (CV) Record



Course Error Result Code CS0020 Workforce Development Course not approved by the Office of CTE

- CTE FTE is reduced to zero (Fatal)
- Program of Concentration of a Workforce Development course not approved by the Office of CTE – No approved CTE26
 - Verify the building IRN being reported correctly
 - Verify the Program of Concentration is reported correctly
 - Verify the subject code is aligned with the Program of Concentration
 - Was the CTE26 approved prior to the CTE26 process being placed online?
- If all reported data is correct, Contact the Office of Career Tech to verify that this is an approved program



Anchor course VP and correlated course V3 are not correlated

- CTE FTE is reduced to zero (Fatal)
- Report a CTE Correlated Class (CV) Record for
 - VP CTE Tech Prep Cooperative Program Anchor
 - V3 CTE Related/Correlated
- Check the CTE 26
- Report a CTE Correlated Class (CV) Record



CBI or FCS/GRADS programs not approved by the Office of CTE

- CTE FTE is reduced to zero (Fatal)
- CBI Career Based Intervention
- FCS/GRADS Family and Consumer Sciences/Graduation, Reality and Dual Role Skills
- Program reported with a location IRN that is not approved by the Office of CTE
- Verify the accuracy of the location IRN being reported for this course



Senior Only Credential not approved by the Office of CTE

- CTE FTE is reduced to zero (Fatal)
- Senior Only Credentialed course (38XXXX)
 - These subject codes start with "38" and end with the four character Assessment Area Code of the Industry Credential Code that is associated with the course
- Subject code and location IRN combination not approved by Office of CTE
- Check the CTE 26 for the correct subject code and location IRN



CTE academic course not approved by the Office of CTE

- CTE FTE is reduced to zero (Fatal)
- Program is Workforce Development, or CBI, or FCS/GRADS
- CTE Academic course in this program is reported with a location IRN that is not approved
- Check the CTE26 for the correct location IRN
- Make correction to the location IRN as appropriate



Staff Errors

(CTEA-003) CTE Staff Error Detail

• Report of staff with Error Result Codes

In the next series of slides we will filter on the Result Code and discuss troubleshooting the errors

RPT DEST	RESULT		SUBJCT
IRN 🔄	CODE 🔽	RESULT CODE DESCR	CODE
010101	SF0002	eacher does not have appropriate certificate/license to teach course	
010101	SF0002	eacher does not have appropriate certificate/license to teach course	
010101	SF0002	eacher does not have appropriate certificate/license to teach course	
010101	SF0002	eacher does not have appropriate certificate/license to teach course	
010101	SF0002	eacher does not have appropriate certificate/license to teach course	
010101	SF0004	length of teacher scheduled instruction over 1080 hours	10115
010101	SF0004	length of teacher scheduled instruction over 1080 hours	10115
010101	SF0004	length of teacher scheduled instruction over 1080 hours	10115
010101	SF0004	length of teacher scheduled instruction over 1080 hours	10115



Staff Errors, cont'd

- When multiple teachers are associated with a course, the teacher who appeared on the Teacher Licensure Course Status Report (TLC) may be listed on this report
- Errors on the CTE Staff Error Detail Report can effect an entire classroom of students, so a single line on this report could cause multiple students to be effected on the CTE FTE Detail Report



Teacher does not have appropriate certificate/license to teach course

- CTE FTE is reduced to zero (Fatal)
- Verify the teacher's licensure using the Educator Search Tool
 - <u>https://coreprodint.ode.state.oh.us/CORE2.3/ODE.CORE.EducatorProfile.UI/E</u> <u>ducatorSearch.aspx</u>
- Initial Staff and Course (L) data is used for this check
- If the teacher is certified to teach the course, and the course is coded correctly, contact the Office of CTE to request an override



Teacher does not meet appointment or status requirements

- CTE FTE is reduced to zero (Fatal)
- If the Curriculum Code begins with a "V" at least one teacher must be reported with
 - Type of Appointment Element of 1-Certificated/licensed, or 2-Classified, or 3-Internship, or 4-Six-hour lay teacher
 - Position Type R-Regular
 - Position Status C-Current, or A-Contracted personnel/agency, or I-Contracted personnel – individual
 - Position Fund Source L Local Funds and/or State Foundation Funds
- If incorrectly reported, correct the data in the Final L Collection and contact the Office of Career Tech for guidance



The total CTE length of scheduled instruction for this teacher is greater than 1080 hours

- CTE FTE is reduced (Critical)
- Do Mapped Local Classroom Code (CM) Records need to be reported?
 - Refer to EMIS Manual Section 4.6 Mapped Local Classroom Code (CM) Record for guidance
- Is this teacher teaching at multiple LEAs?
 - When a teacher teaches at multiple LEAs all hours are used in this check
- When there are multiple teachers associated with the course who are all over 1080 hours, the one with the lowest hours is used. In the case of a tie, the lowest Staff ID is used



Teacher of Teaching Profession course does not meet degree level requirement

- CTE FTE is reduced to zero (Fatal)
- If subject code is reported as Teaching Profession course
 - 350011 Teaching Professions or
 - 350020 Curriculum and Instruction for Teaching Professions
- Staff must have Master's Degree or higher
- Staff Demographic (CI) Record Education Level Element must be
 - 3-Masters or
 - 5-Doctorate



Course does not have a teacher assigned

- CTE FTE is reduced to zero (Fatal)
- Adjustment generated when course does not have a teacher assigned
- Check that a valid staff member is assigned to this course during Initial Staff and Course (L)
 - If staff member was not reported, then no CTE FTE funding is generated



Quick Check

Resolving CTE FTE errors can require data correction and can sometimes require contacting the Office of Career Tech or the ODE EMIS Office

- Are you using the CTE FTE Report Explanation to understand the errors?
- Does the EMIS data align with the CTE26 and the CTE Program and **Assessment Matrix?**
- Are you submitting updated EMIS data as changes are made?



Understanding CTE Summary Reports



CTE Summary Reports

- CTE FTE Summary by Course (CTEA-004)
 - Summary report by course with Course Potential FTE and Course Actual FTE
- CTE FTE Summary by Category (CTEA-005)
 - Summary report by FTE Fund Pattern Code and CTE Fund Category with Course Potential FTE and Course Actual FTE



Open CTE Summary Reports

Name	Туре	Compress	Pass	Size	Ratio	Date modified
(CTEA-000) CTE FTE Detail049	Microsoft Excel Comma S	37 KB	No	431 KB	92%	3/21/2018 10:56 AM
(CTEA-001) CTE Student Er049	Microsoft Excel Comma S	1 KB	No	4 KB	83%	3/21/2018 10:56 AM
(CTEA-002) CTE Course Err049	Microsoft Excel Comma S	1 KB	No	5 KB	84%	3/21/2018 10:56 AM
(CTEA-003) CTE Staff Erro0490	Microsoft Excel Comma S	1 KB	No	2 KB	82%	3/21/2018 10:56 AM
CTEA-004) CTE FTE Summar0	Microsoft Excel Comma S	3 KB	No	16 KB	84%	3/21/2018 10:56 AM
(CTEA-005) CTE FTE Summar0	Microsoft Excel Comma S	1 KB	No	1 KB	63%	3/21/2018 10:56 AM
(CTEA-006) CTE Approved O0	Microsoft Excel Comma S	7 KB	No	72 KB	92%	3/21/2018 10:56 AM



CTE FTE Summary by Course (CTEA-004)

Summary report by course with Course Potential FTE and Course Actual FTE

- Verify that all courses are listed and that all data is correct
- If actual and potential FTE are different, refer to the error reports

	В	С	D	E	F	G	Н	Ι	J	K	L
								CTE	Total	Total	
							DLVR	FUND	Course	Course	
	SUBJCT					CRCULM	METHOD	CAT	Potential	Actual	ERR SEV
1	CODE	SUBJCT DESCR	LOCAL CLASSRM CODE	COURSE START DATE	COURSE END DATE	CODE	CODE	NUMBER	FTE	FTE	NUM
2	010120	Mechanical Principles	01AG-MP-G-07	2017-08-16 00:00:00.0	2018-05-24 00:00:00.0	VT	FF	1	0.137037	0.137037	15
3	010710	Natural Resources	10-80651-1	2017-08-14 00:00:00.0	2018-05-31 00:00:00.0	VT	FF	1	2.405746	2.258191	15
4	010720	Environmental Science for Agriculture and	10-80681-1	2017-08-14 00:00:00.0	2018-05-31 00:00:00.0	VT	FF	1	3.03704	2.93867	15
5	010725	Environmental Systems Management	10-80701-1	2017-08-14 00:00:00.0	2018-05-31 00:00:00.0	VT	FF	1	3.03704	2.93867	15
6	010735	Park and Recreational Management	GRRC-01N2A-01	2017-08-16 00:00:00.0	2017-12-19 00:00:00.0	VT	FF	1	0.208333	0.208333	15
7	010740	Urban Forestry	GRRC-01N2B-02	2018-01-03 00:00:00.0	2018-05-24 00:00:00.0	VT	FF	1	0.208333	0.208333	15
8	010745	Wildlife and Fisheries	10-80671-1	2017-08-14 00:00:00.0	2018-05-31 00:00:00.0	VT	FF	1	2.405746	2.258191	15
9	050160	Integrated English Language Arts I	CSSS-300-01	2017-08-16 00:00:00.0	2018-05-31 00:00:00.0	VA	FF	4	0.148148	0.148148	15
10	050160	Integrated English Language Arts I	CSSS-300-01	2017-08-16 00:00:00.0	2018-05-31 00:00:00.0	VA	FF	4		0.099048	15



CTE FTE Summary by Category (CTEA-005)

Summary report by FTE Fund Pattern Code and CTE Fund Category with Course Potential and Actual FTEs

- Overview of CTE data that could be useful when comparing data from week to week
- Not a funding flow report as does not contain FTE Inclusion Codes or Funding IRNs

	А	В	С	D	E	F
		FTE FUND PTTRN	CTE FUND CAT	Total Course	Total Course Actual	
1	RPT DEST IRN	CODE	NUMBER	Potential FTE	FTE	ERR SEV NUM
2	010101	COMM	1	0.81087	0.81087	15
з	010101	COMM	3	2.96831	1.979649	15
4	010101	COMM	5	0.650152	0.650152	15
5	010101	CTID	1	0.303704	0.205334	15
6	010101	CTID	4	0.151852	0.102667	15
7	010101	CTVC	0	0.048216	0.040382	15
8	010101	CTVC	1	12.312847	7.459073	15
9	010101	CTVC	2	6.579885	5.61211	15
10	010101	CTVC	4	1.46759	1.050776	15
11	010101	DVLO	0	0.251852	0.251852	15



Requesting CTE Overrides



CTE Overrides

- When CTE EMIS data is correct and CTE errors are generated, sometimes it is appropriate to request an override
- Once an override is approved, a CTE Approved Override Report will be generated in the Staff and Course (L) Collection Level 2 Reports
- The approved override will restore the CTE FTE for students effected by the error and the error will no longer appear in a CTE error report



CTE Approved Overrides

(CTEA-006) CTE Approved Overrides Report

 will contain students who had adjusted CTE FTEs due to any type of error (student, course, or staff errors) for which an override was approved

- T								
c								
t	INIT						STATE EQUIV	LEGAL
L	FUND	TRNSFR	ADJSTD				GRADE LEVEL	DIST OF
_ a	IRN	TO IRN	FTE	ORIG FTE	FTE END DATE	FTE START DATE	CODE	RES IRN
	010101		-0.055556	C	2018-05-24 00:00:00.0	2018-01-03 00:00:00.0	07	010101
$\frac{1}{2}$ r	010102		-0.018954	C	2017-09-26 00:00:00.0	2017-08-16 00:00:00.0	08	010101
<u>3</u> a	010103		-0.027451	C	2017-12-21 00:00:00.0	2017-10-17 00:00:00.0	08	010101
	010104		-0.00915	C	2017-10-16 00:00:00.0	2017-09-27 00:00:00.0	08	010101
5	010105		-0.055556	C	2018-05-24 00:00:00.0	2018-01-03 00:00:00.0	08	010101
5	010106		-0.055556	C	2017-12-21 00:00:00.0	2017-08-16 00:00:00.0	07	010101

The Adjusted FTE column will contain the CTE FTE amount that is being restored due to the approved override



Office of Career Tech

- To contact the Office of Career Tech, districts should call the main number (877-644-6338) and ask for a Career Technical Education Data Manager
- Some instances where districts should contact the Office of Career Tech
 - Career Technical Overrides
 - CTE 26 approval process
 - CTE Accountability
 - CTE Report Card



Introducing New CTE Reports



NEW CTE Reports – Under Construction

- Concentrators
- Participants
- Assessments
- Enrollment Now available as CTE FTE Daily Summary Reports
- CTE Report Card Measures



CTE FTE Daily Summary Reports

- Contain student CTE FTE amounts as they relate to EMIS data submissions
- Should be reviewed to identify large changes in the amount of CTE FTEs being generated for specific time periods
- Have a report explanation available titled "Level 2 Report Explanation: CTE FTE Daily Summary Reports", which can be found at ODE Home > Topics > Data > EMIS > Documentation > EMIS Validation and Report Explanations



CTE FTE Daily Summary Reports, cont'd

- (CTEA-007) CTE FTE Daily Summary Report Students District is Educating
 - Contains CTE FTEs summed by CTE Fund Category Number
- (CTEA-008) CTE FTE Daily Summary Report Students Initially Funded at District
 - Contains CTE FTEs summed by Result Code and CTE Fund Category Number
- (CTEA-009) CTE FTE Daily Summary Report Transfers
 - Contains CTE FTEs summed by Result Code and CTE Fund Category Number



Report Run Data

- Summary reports use CTE FTE data that was processed at specific times
- CTE FTEs are calculated when the data is processed
 - This is called a "Run"
- The columns contain data from the "prior run" which includes EMIS data from the last processing
- The columns then contain data from the second, third, and fourth prior run as well as weeks and months prior and include a thirty day average



Report Run Data, cont'd

This is a segment of a CTE FTE Daily Summary Report

- Column headers represent dates on which the CTE FTE data was calculated
- The run data will not necessarily align with your data submissions

								TWO	
LATEST		SEC PRIOR	THIRD	FOURTH	WEEK	TWO WEEK	MONTH	MONTH	THIRTY DAY
RUN	PRIOR RUN	RUN	PRIOR RUN	PRIOR RUN	PRIOR RUN	PRIOR RUN	PRIOR RUN	PRIOR RUN	AVG
229.063646	229.063646	229.063646	229.063646	229.063646	229.06365	229.080318	229.164703	229.035622	228.320251
134.798718	134.798718	134.798718	134.798718	134.798718	134.798718	134.851459	127.623932	127.651716	134.986391
124.027574	124.027574	124.027574	124.027574	124.027574	124.027574	124.051879	123.961752	116.990446	124.031813
422.311821	422.311821	422.311821	422.311821	422.311821	422.311821	422.359702	422.572277	420.424685	408.665886



Error Severity Codes

Error Severity looks at the Thirty Day Average value and compares it to the value from the Latest Run to draw attention to differences that may be of concern The Fatal (F) in the first line indicates a drop

from the Thirty Day Average value to zero

									\mathbf{N}	٧	
	RPT	ERR			LEVEL 2	CTE FUND	ITC			Q	
MNIFST	DEST	SEV	RESULT		REC TYPE	CAT	SHORT			N	
CODE	IRN	CODE	CODE	RESULT CODE DESCR	CODE	NUMBER	NAME	ACTIVE FLAG	LATEST RUN	C	THIRTY DAY AVG
2018L2FNL	010101	F 📕	SC0110	District is initially funded - no transfer	CTEA-008	1		Y	0		214.443993
2018L2FNL	010101	С	SC0110	District is initially funded - no transfer	CTEA-008	2		Y	100.061703		123.684276
2018L2FNL	010101	W	SC0110	District is initially funded - no transfer	CTEA-008	3		Y	112.475788		119.655085
2018L2FNL	010101	W	SC0110	District is initially funded - no transfer	CTEA-008	4		Y	502.269293		386.382531
2018L2FNL	010101	I	SC0110	District is initially funded - no transfer	CTEA-008	5		γ	386.382531		386.382531

Critical (C) indicates a decrease of 10% or	Warning (W) indicates a decrease of 5% to 10%
more (but not to zero) in the Latest Run	but not to zero or an increase of 20% or more



(CTEA-007) CTE FTE Daily Summary Report – Students District is Educating

SCO	100	ic t	ho	only R	Δςι	ılt C	ر کار	D													
				EA-00								S	ele	ct the	e cell	ls be	low t	he ru	un co	lumr	IS
					/ 1	· CPC												/			
					L	EVEL 2	CTE FUNI) ITC											тwo		
MNIFST	RPT DEST	ERR SEV	/ RESULT	·	F	REC TYPE	CAT	SHORT	ACTIVE	LATEST		SEC	C PRIOR	THIRD	FOURTH	WEEK	TWO WEEK	MONTH	MONTH	THIRTY DAY	
CODE	IRN	CODE	CODE	RESULT CODE I	DESCR	CODE	NUMBER	NAME	FLAG	RUN	PRIOR R	JN RUN	N	PRIOR RUN	PRIOR RUN	PRIOR RUN	PRIOR RUN	PRIOR RUN	PRIOR RUN	AVG	
2018L2FNL	010101	1	SC0100	District is educ	cating (CTEA-007		1	Y	229.06364	46 229.063	546 229	9.063646	229.063646	229.063646	229.06365	5 29.080318	3 229.164703	3 229.035622	228.320251	
2018L2FNL	010101	1	SC0100	District is educ	cating (CTEA-007		2	Y	134.79872	18 134.798	718 134	4.798718	134.798718	134.798718	134.79871	134.851459	127.623932	2 127.651716	134.986391	
2018L2FNL	010101	1	SC0100	District is educ	cating (CTEA-007		3	Y	124.0275	74 124.027	574 124	4.027574	124.027574	124.027574	124.027574	124.051879	123.961752	116.990446	124.031813	,
2018L2FNL	010101	1	SC0100	District is educ	cating (CTEA-007		4	Y	422.3118	21 422.311	321 422	2.311821	422.311821	422.311821	422 711821	422.359702	422.572277	420.424685	408.665886	
																					J
FILE H	OME INS	EDT DA	GE LAYOUT	FORMULAS	DATA	REVIEW	VIEW											~			
£				Potentodo		NEVIEW		🖭 Define	Name *	Trace	e Precedents	図 Show	Formulas		Use	the A	utoSu	m tur	iction	to add	d
$\int x$	2				<u>e</u>			_	Formula -	-	e Dependents			-	total		ach c	alumr		cilv ic	dentify
Insert Au Function	Jsed	ly Financial	Logical I	 Time * Reference 	ce Trig	& More Functions	 Name Manager 	🔓 Create	from Select	ion 🧏 Rem	ove Arrows 👻	😥 Evalua	ate Formula	Watch Cale Window Op	ισιαι			oluliii	I LU Ed	ISHY IC	lentity
			Function Li	brary				Defined N	lames		For	nula Auditi	ting		fluct	uatio	ns in t	he ru	n colu	mns	
J6	▼ ± 2	$\langle \checkmark$	fx =su	JM(J2:J5)																	
A	В	с	D	E	F	G	н	I	J	К	L	М	N	0	Р	Q	R	S			
					LEVEL 2											1 1	тwo				
1 CODE	IRN	ERR SEV		SULT CODE DESCR	REC TYP	NUMBER		LAG RU		PRIOR RUN		HIRD RIOR RU	FOURTH	H WEEK RUN PRIOR RU	TWO WEEK		MONTH TH	HIRTY DAY			
2 2018L2FN	L 010101			strict is educating	CTEA-00		1			229.063646	229.063646	229.0636	_				229.035622 2				
3 2018L2FN		-		strict is educating	CTEA-00		2 1							8718 134.7987			127.651716 1				
4 2018L2FN 5 2018L2FN	_	-		strict is educating strict is educating	CTEA-00	-	3 1		24.027574 22.311821			124.0275 422.3118	_	7574 124.0275 1821 422.3118			116.990446 1	24.031813			
6	010101		5C0100 DI	strict is educating	CTEA-00			_						1759 910.2017				96.004341	EN	115	
•	1					1													1 pc	\Box	0.5
																			M		95
																			Allia	ince	

Flu	ctı	Jat	ion	Exa	am	ple							fourth prior run significant drop
Monda	y's Re	port									in the	n total	CTE FTE generated
G	H	Ι	J	К	L	м	N	0	Р	Q			ICIE FIE generateu
CTE									TWO		TWO		
FUND	ITC				SEC	THIRD	FOURTH	WEEK	WEEK	MONTH	H MONTH		
CAT	SHORT	ACTIVE	LATEST	PRIOR	PRIOR	PRIOR	PRIOR 🖌	PRIOR	PRIOR	PRIOR	PRIOR	THIRTY	
NUMBER	NAME	FLAG	RUN	RUN	RUN	DAY AVG							
1		Y	229.0637	229.0803	229.0803	229.0803	203.2745	229.0803	229.0803	229.03	62 229.038	7 225.9922	1
2		Y	134.7987	134.8515	134.8959	134.8959	123.9715	134.8959	134.8959	127.62			
3		Y	124.0276	124.0519	124.0407	124.0407	124.0407	124.0407	124.0407	124.03	See t	hat th	e next report
4		Y	422.3118	422.3597	422.4745	422.4745	108.065	422.4745	422.4745	420.41			•
		Total	910.2018	910.3434	910.4914	910.4914	559.3517	910.4914	910.4914	901.11	gene	rated	shows the fluctuation
uesda G	y's Rep	oort		К		М	N	0	D		movi colur	U	the week prior run
CTE		1	J	N	L	IVI	IN		TWO	Ų	TWO		1
FUND	тс				SEC	THIRD	FOURTH	WEEK	WEEK	MONTH			
CAT	SHORT	ACTIVE	LATEST		PRIOR	PRIOR	PRIOR		PRIOR	PRIOR	PRIOR	THIRTY	
NUMBER		FLAG	RUN	RUN	RUN	DAY AVG							
1		Y	229.0637				229.0803				62 229.035		
2		Y	134.7987				134.8959		134.8959		39 127.764		
3		Y	124.0276		124.0519				124.0407		77 107.817		
4		Y		422.3118							25 420.571		
		Total									03 885.189		EMIS

(CTEA-008) CTE FTE Daily Summary Report – Students Initially Funded at District

Contains Result Codes indicating where student CTE FTE is initially funded to the entity receiving the report

- SC0110 Student initially funded and there is no transfer of funds
- SC0120 Student initially funded and funds are transferred to a JVSD
- SC0130 Student initially funded and funds are transferred to a Community School/STEM
- SC0140 Student initially funded and funds are transferred to another district



CTEA-008 Example

Review the report to verify that all students who are initially funded at the entity receiving the report appear with correct and consistent CTE FTE values and look for fluctuations

					LEVEL 2	CTE FUND	ITC										TWO MONTH	
MNIFST	RPT DEST	ERR SEV	RESULT		REC TYPE	CAT	SHORT	ACTIVE	LATEST		SEC PRIOR	THIRD	FOURTH	WEEK	TWO WEEK	MONTH	PRIOR	THIRTY DAY
CODE	IRN	CODE	CODE	RESULT CODE DESCR	CODE	NUMBER	NAME	FLAG	RUN	PRIOR RUN	RUN	PRIOR RUN	PRIOR RUN	PRIOR RUN	PRIOR RUN	PRIOR RUN	RUN	AVG
2018L2FNL	010101	I	SC0110	District is initially funded - no transfer	CTEA-008	1		Y	124.320482	124.320482	124.320482	124.320482	124.320482	124.320482	124.320482	124.320482	124.32048	124.217065
2018L2FNL	010101	I	SC0110	District is initially funded - no transfer	CTEA-008	2		Y	44.198759	44.198759	44.198759	44.198759	44.198759	44.198759	44.198759	44.198759	44.198759	44.198759
2018L2FNL	010101	I	SC0110	District is initially funded - no transfer	CTEA-008	3		Y	11.782634	11.782634	11.782634	11.782634	11.782634	11.856309	11.892327	11.955831	12.223911	11.879417
2018L2FNL	010101	I	SC0110	District is initially funded - no transfer	CTEA-008	4	Ļ	Y	15.460175	15.460175	15.460175	15.460175	15.460175	15.460175	15.460175	12.726839	15.460175	14.590477
2018L2FNL	010101	I	SC0110	District is initially funded - no transfer	CTEA-008	5	i l	Y	34.16469	34.16469	34.16469	34.16469	34.16469	34.237074	34.281576	34.279451	34.274183	34.244221
2018L2FNL	010101	I	SC0120	District is initially funded - transfer to JVS	CTEA-008	1		Y	0.690242	0.690242	0.690242	0.690242	0.690242	0.690242	0.690242	0.690242	0.690242	0.827279
2018L2FNL	010101	I	SC0120	District is initially funded - transfer to JVS	CTEA-008	2		Y	2.54074	2.54074	2.54074	2.54074	2.54074	2.54074	2.54074	2.54074	2.54074	2.54074
2018L2FNL	010101	I	SC0120	District is initially funded - transfer to JVS	CTEA-008	4	ł	Y	2.230881	2.230881	2.230881	2.230881	2.230881	2.230881	2.230881	2.230881	2.230881	2.176952
2018L2FNL	010101	I	SC0120	District is initially funded - transfer to JVS	CTEA-008	5	6	Y	0.124074	0.124074	0.124074	0.124074	0.124074	0.124074	0.124074	0.124074	0.124074	0.124074
2018L2FNL	010101	I	SC0130	District is initially funded - transfer to CS/STEM	CTEA-008	1		Y	2.537003	2.537003	2.537003	2.537003	2.537003	2.537003	2.537003	2 <u>,527949</u>	2.083501	2.534945
2018L2FNL	010101	I	SC0130	District is initially funded - transfer to CS/STEM	CTEA-008	4	ŀ			1.827725	1.827725	1.827725	1.827725	1.827725	1.827725	1	000	101
2018L2FNL	010101	I	SC0130	District is initially funded - transfer to CS/STEM	CTEA-008	5	2	30	4469	0.650152	0.650152	0.650152	0.650152	0.650152	0.650152	0	896:	191
2018L2FNL	010101	I	SC0140	District is initially funded - transfer to another district	CTEA-008	1		50		2.751138	2.751138	2.751138	2.751138	2.751138	2.751138			
2018L2FNL	010101	I	SC0140	District is initially funded - transfer to another district	CTEA-008	2		Y	2.998402	2.998402	2.998402	2.998402	2.998402	2.998402	2.998402	2.998402	2.998402	2.998402
2018L2FNL	010101		SC0140	District is initially funded - transfer to another district	CTEA-008	4		Y	0.486108	0.486108	0.486108	0.486108	0.486108	0.486108	0.486108	0.486108	0.494637	0.464012
2018L2FNL	010101	W	SC0130	District is initially funded - transfer to CS/STEM	CTEA-008	3		Y	2.304469	2.304469	2.304469	2.304469	2.304469	2.304469	1.55596	1.55596	0.118449	1.896191
									249.067674	249.067674	249.067674	249.067674	249.067674	249.213733	248.545744	245.864733	245.27147	247.918281

Note the Warning (W) in the last row on the report due to the increase of more than 20% between the Thirty Day Average and the Latest Run



(CTEA-009) CTE FTE Daily Summary Report -Transfers

Contains Result Codes indicating where student CTE FTE is transferred to or from the entity receiving the report

- SC0150 Open enrolled student funded elsewhere, funding transferred in
- SC0160 Open enrolled student funding initially received, funding transferred out
- SC0170 Non open enrolled student funded elsewhere, funding transferred in
- SC0180 Non open enrolled student initially funded, funding transferred out
- SC0190 Student educated at community school or STEM, funding transferred in to the community school or STEM
- SC0200 Student educated at a community school or STEM, funding transferred out from the resident district



CTEA-009 Example

Review the report to verify that all students who have funds transferred appear with correct and consistent CTE FTE values and watch for <u>fluctuations</u>

								CTE									TWO		TWO	
				INIT			LEVEL 2	FUND	ITC					THIRD	FOURTH	WEEK	WEEK	MONTH	MONTH	
MNIFST	RPT DEST	ERR SEV	TRNSFR	FUND	RESULT		REC TYPE	CAT	SHORT	ACTIVE	LATEST	PRIOR	SEC PRIOR	PRIOR	PRIOR	PRIOR	PRIOR	PRIOR	PRIOR	THIRTY
CODE	IRN	CODE	TO IRN	IRN	CODE	RESULT CODE DESCR	CODE	NUMBER	NAME	FLAG	RUN	DAY AVG								
2018L2FNL	######	I		######	SC0150	Transfers In - Open-enrollment	CTEA-009	1		Y	0.138889	0.138889	0.138889	0.138889	0.138889	0.138889	0.138889	0.138889	0.138889	0.138889
2018L2FNL	######	I		######	SC0150	Transfers In - Open-enrollment	CTEA-009	4		Y	0.624997	0.624997	0.624997	0.624997	0.624997	0.624997	0.624997	0.624997	0.624997	0.612371
2018L2FNL	######	I	######		SC0160	Transfers Out - Open -enrollment	CTEA-009	2		Y	-1.110185	-1.110185	-1.110185	-1.110185	-1.110185	-1.110185	-1.110185	-1.110185	-1.110185	-1.110185
2018L2FNL	######	I	######		SC0160	Transfers Out - Open -enrollment	CTEA-009	4		Y	-1.005186	-1.005186	-1.005186	-1.005186	-1.005186	-1.005186	-1.005186	-1.005186	-1.005186	-0.968082
2018L2FNL	######	I		######	SC0170	Transfers In - Other adjustments	CTEA-009	1		Y	1.64267	1.64267	1.64267	1.64267	1.64267	1.64267	1.64267	1.64267	1.64267	1.64267
2018L2FNL	######	I		######	SC0170	Transfers In - Other adjustments	CTEA-009	4		Y	0.462001	0.462001	0.462001	0.462001	0.462001	0.462001	0.462001	0.462001	0.462001	0.462001
2018L2FNL	######	I	######		SC0180	Transfers Out - Other adjustments	CTEA-009	1		Y	-2.617804	-2.617804	-2.617804	-2.617804	-2.617804	-2.617804	-2.617804	-2.617804	-0.988174	-2.617804
2018L2FNL	######	I	######		SC0180	Transfers Out - Other adjustments	CTEA-009	2		Y	-2.998402	-2.998402	-2.998402	-2.998402	-2.998402	-2.998402	-2.998402	-2.998402	-2.998402	-2.998402
2018L2FNL	######	I	######		SC0180	Transfers Out - Other adjustments	CTEA-009	4		Y	-0.486108	-0.486108	-0.486108	-0.486108	-0.486108	-0.486108	-0.486108	-0.486108	-0.494637	-0.464012
2018L2FNL	######	I		######	SC0190	Transfers In - Community/STEM	CTEA-009	1		Y	0.36413	0.36413	0.36413	0.36413	0.36413	0.36413	0.36413	0.36413	0.32826	0.359881
2018L2FNL	######	I		######	SC0190	Transfers In - Community/STEM	CTEA-009	2			- 4 -	0.132609	0.132609	0.132609	0.132609	0.132609	0.132609	0.19782	4 0 0	
2018L2FNL	######	I	######		SC0200	Transfers Out - Community/STEM	CTEA-009	1	1.4	497	018	-1.726133	-1.726133	-1.726133	-1.726133	-1.726133	-1.726133	-1.71707	1.08	5874
2018L2FNL	######	I	######		SC0200	Transfers Out - Community/STEM	CTEA-009	4				1.827725	-1.827725	-1.827725	-1.827725	-1.827725	-1.827725	-1.82772		
2018L2FNL	######	I	######		SC0200	Transfers Out - Community/STEM	CTEA-009	1		Y	-0.130435	-0.130435	-0.130435	-0.130435	-0.130435	-0.130435	-0.130435	-0.130435	-0.130435	-0.130435
2018L2FNL	###### 🤇	W			SC0200	Transfers Out - Community/STEM	CTEA-009	3		Y 🕻	-1.497018	-1.497018	-1.497018	-1.497018	-1.497018	-1.497018	-0.748509	-0.748509	0	-1.08874

Note the Warning (W) in the last row on the report due to the increase of more than 20% between the thirty day average and the latest run



Summary

- The CTE reports contain data to verify and issues to correct
- The troubleshooting process requires interaction between the CTE FTE Detail Report and the error reports
- Use the CTE FTE Summary Reports to verify data and to compare data from previous versions of the reports
- Confirm that corrections have been made in the source system and that new EMIS data has been submitted in order for CTE reports to be updated



Resources

- http://education.ohio.gov
 - Current EMIS Manual
 - ODE Home > Topics > Data > EMIS > Documentation > EMIS Manual
 - CTE FTE Reports
 - ODE Home > Topics > Data > EMIS > Documentation > EMIS Validation and Report Explanations
 - ODE Career Tech main page
 - ODE Home > Topics > Career Tech > Resources > FY 2018 Program and Assessment Matrix
- Your ITC



Questions?

